

Background Paper

The Private Sector's Role in Malaria Surveillance

Prepared for the Bill & Melinda Gates Foundation | December 2014



Table of Contents

Acknowledgements	2
Acronyms	3
Introduction	5
Methods	6
Overview of the private health sector	6
Challenges for malaria programs	8
Strategies for engaging the private sector	12
Examples of private sector involvement in disease surveillance	13
Country case studies	15
A. Eliminating countries	15
B. Non-eliminating countries	18
Conclusions and recommendations	25
Annex 1. Interview guide for key informant interviews	27
Annex 2. Private sector size, utilization and regulation in malaria eliminating countries	28
References	36

Acknowledgements

This background paper is a rapid synthesis of current evidence prepared for the Bill & Melinda Gates Foundation to inform strategy development.

This report was authored by Adam Bennett, Anton L. V. Avanceña, Jennifer Wegbreit, Chris Cotter, Kathryn Roberts and Roly D. Gosling of the Global Health Group at the University of California, San Francisco (UCSF).

We acknowledge with thanks the contributions of the many people who have participated in the collection and exploration of information contained in this report: Keith Carter, Rainier P. Escalada and Prabhjot Singh (Pan American Health Organization), Desmond Chavasse (Population Services International [PSI]), Richard Cibulskis (World Health Organization [WHO] Global Malaria Programme), Jessica Cohen (Harvard T.H. Chan School of Public Health), Justin Cohen, Chris Lourenco, Joe Novotny, Nyasatu Ntshalintshali, Theodoor Visser and Aaron Woolsey (Clinton Health Access Initiative), James Colborn (U.S. Centers for Disease Control and Prevention and President's Malaria Initiative), Catherine Goodman and Kara Hanson (London School of Hygiene and Tropical Medicine [LSHTM]), Albert Kilian (Tropical Health LLP), Sandii Lwin (Myanmar Health & Development Consortium), John Miller (PATH Malaria Control Program), Dominic Montagu (UCSF Global Health Group), Abigail Pratt (PSI Cambodia), Mukund Uplekar (WHO Global TB Programme), David Wood (Malaria Consortium Mozambique), Prashant Yadav (William Davidson Institute [WDI] at the University of Michigan), Joshua Yukich (Tulane University School of Public Health and Tropical Medicine) and program staff from PATH Vietnam and PSI Vietnam.

The following individuals reviewed the report and provided important assistance and feedback: Desmond Chavasse (PSI), Catherine Goodman (LSHTM), Dominic Montagu and May Sudhinaraset (UCSF Global Health Group) and Prashant Yadav (WDI at the University of Michigan).

We thank Kerstin Svendsen (UCSF Global Health Group) for her work on the graphic design of this report and the accompanying strategy brief and Carmen Cueto (UCSF Global Health Group) for translating Spanish materials and assisting in data collection.

The authors are responsible for any errors or omissions.

Acronyms

ACD - Active case detection

ACT – Artemisinin combination therapy

AMT - Artemisinin monotherapy

AMTR - Artemisinin Monotherapy Replacement

BCC - Behavior change communication

CHAI - Clinton Health Access Initiative

CHAZ - Churches Health Association of Zambia

CNM – National Center for Parasitology, Entomology and Malaria Control

DHIS - District Health Information Software

HMIS – Health management information system

ITN - Insecticide-treated bed net

IRS - Indoor residual spraying

IEC - Information, education and communication

IDNS - Infection Diseases Notification System

MARC - Myanmar Artemisinin Resistance Containment

MIS - Malaria Information System

MISAU - Ministério da Saúde

MMA - Myanmar Medical Association

MOH – Ministry of Health

NGO - Nongovernmental organization

NIMPE - National Institute of Malariology, Parasitology and Entomology

NMCP - National Malaria Control Program

PCD - Passive case detection

PPM - Public-private mixes

PPMV - Proprietary patent medicine vendor

PRA - Pharmaceutical Regulatory Authority

PSI - Population Services International

QAACT – Quality-assured artemisinin combination therapy

RDT - Rapid diagnostic test

SMS - Short message service

SPH – Sun Primary Health

SQH – Sun Quality Health

TB – Tuberculosis

UCSF – University of California, San Francisco

WHO – World Health Organization

Introduction

Effective malaria surveillance depends primarily upon the timely and accurate identification and reporting of malaria cases that present to the healthcare system. In many settings, the private health sector is a significant source of healthcare. Engagement with the private health sector is essential to ensure complete and timely reporting of all malaria cases and effective case management for people seeking treatment from private providers. This is especially true in elimination settings where all cases must be documented and investigated. However, there is a dearth of research on the breadth of the private health sector's role in malaria case management and reporting. Moreover, there is a lack of knowledge about effective strategies for engaging the private health sector in malaria diagnosis, treatment and reporting in a variety of settings, the challenges malaria elimination programs face when engaging the private sector and ways to address those challenges.

Studies have shown that families often first seek care from the private sector for many child health conditions and primary care services.^{1–3} These patterns are similar for malaria treatment, and in fact up to three-quarters of all treatment-seeking for fevers occur in the private health sector in some regions.^{4–9} The prominent role of the private health sector in many settings is likely a result of the greater availability and ease of access to private providers, greater flexibility in prescribing medicine, greater availability of antimalarials (although often not frontline drugs) and perceptions of the relative quality of services.¹⁰ The rural poor, who are often at higher risk of malaria infection, are also more likely to use informal private providers.

Given its diversity and reach, the private health sector is an essential partner for malaria surveillance and represents an underutilized opportunity to deliver effective healthcare to populations with limited access to the public sector. For example, the private sector may be best suited to provide case management for mobile and hard to reach populations, as private providers may be more conveniently located in high-risk communities or in border areas. While some of these private sector providers may be leveraged to provide surveillance evidence, there is only limited knowledge of how best to incentivize providers to partner with malaria programs to provide data and/or malaria elimination interventions.

While many governments and ministries of health (MOHs) have successfully engaged the private sector to improve its case management and surveillance practices, the diversity and use of the private sector by large proportions of the population presents a number of challenges for malaria programs. First, the quality of diagnosis and treatment for a variety of conditions varies greatly among private providers and may be quite poor in some settings. 11,12 Second, an inherent conflict often exists for private providers due to their need to generate profits: there is less incentive to accurately diagnose cases, which may reduce antimalarial sales. In elimination settings, private providers may be even less likely to purchase malaria diagnostics given the dwindling number of cases. Third, regulatory frameworks for ensuring access to quality diagnosis and treatment, if they exist, are often inadequate. 11 For malaria, the availability, use, quality and performance of accurate diagnostics, including rapid diagnostic tests (RDTs) and microscopy, in the private sector are inconsistent. The absence of a strong regulatory framework can also result in over-prescription of drugs or inappropriate and substandard treatment. Finally, a further challenge for malaria programs as they approach elimination is that all cases of malaria must be rapidly identified and responded to appropriately to prevent onward transmission. Private providers are often not included in routine disease reporting systems, such as health management information systems (HMIS) and rapid reporting systems, due to lack of knowledge, infrastructure and incentives to participate. Therefore, malaria elimination programs do not have the data needed to adequately respond to all cases in a timely manner.

This paper seeks to fill a knowledge gap by synthesizing current research and expert knowledge on the current state of the private health sector's role in malaria surveillance. We discuss key challenges and how these have

been addressed by several countries, as well as potential opportunities presented by the private sector for case management and response, with a focus on malaria elimination.

Methods

This background paper was informed by interviews and e-mail correspondences with 21 key informants, including malaria elimination, surveillance and private sector engagement experts and an extensive review of grey and published literature.

We used a purposive sample of key informants. We first identified a list of experts working on malaria elimination and control programs or private sector engagement. We then contacted these key informants via email and invited them for in-depth, semi-structured interviews over the phone or through video teleconferencing. Interview questions were open-ended and focused on private sector diagnosis, treatment and reporting of malaria. Key informants were asked to comment on the role of the private sector in malaria surveillance globally and specifically in countries and regions where they had direct experience. Additional key informants were identified and interviewed based on the endorsements and recommendations of the initial key informants.

We organized our qualitative data in Excel based on predetermined themes that were framed by our interview guide (see Annex 1). These themes included: (1) the significance of private sector engagement in malaria surveillance (2) types of private sector providers and actors, (3) ideal vs. current private sector involvement in malaria surveillance, (4) challenges or issues with private sector engagement, (5) incentives and regulations for the private sector, (6) models or examples of private sector engagement, (7) country examples and (8) examples from other diseases or health programs.

In addition to the key informant interviews, we conducted literature research to gather additional information for six country case studies – three in Africa (Mozambique, Swaziland, and Zambia) and three in Asia (Cambodia, Myanmar, and Vietnam). These countries, which were chosen based on discussions with key informants, represent a mix of control and elimination countries and settings with different private sector engagement strategies and challenges. The case studies provide a variety of strategies for and challenges to engaging the private sector that this paper uses to draw broad recommendations.

For the literature review, we gathered relevant peer-reviewed articles from PubMed, Google Scholar, Scopus and JSTOR. We also conducted an extensive online search to find grey literature, reports, policy documents and web articles. For both searches, we included resources that discussed malaria or infectious disease surveillance, private sector engagement in malaria and other diseases, malaria testing, treatment and case reporting in the private sector and models or examples of private sector involvement in malaria surveillance. We filtered the results and organized the relevant resources by topic. We found few articles that talked about malaria elimination specifically, thus we had to draw from the malaria control literature or from the experiences of other disease programs.

In addition to our literature review, multiple key informants sent us unpublished reports or documents to which they had access.

Overview of the private health sector

The private health sector includes any outlet, facility or person that provides clinical or diagnostic services and is not managed by a national or local government.^{1,10,13} The specific composition of the private health sector varies

greatly across countries but can generally be organized into four groups based on their profit or business model (for-profit vs. nonprofit) and their regulation status (formal vs. informal; Figure 1).¹⁴

Figure 1. Private sector matrix

rigure 1. Private sector matri	Λ	
	For-profit provider	Nonprofit provider
	Profit-driven and entrepreneurial	Mission-driven
Refers to providers who are formally trained and whose clinical practice is regulated by the government; records are more easily obtained and regulations more easily enforced	 Private hospitals Private clinics Pharmacies and registered or accredited drug dispensaries Large corporations or companies that provide healthcare to their workers Private diagnostic facilities and laboratories 	 NGOs and NGO-operated hospitals, clinics and other health facilities Faith-based and charity hospitals, clinics and other health facilities
Informal provider Includes providers who may not have received formal training and who are not registered with or licensed by any government body; records are more difficult to obtain and regulations are more difficult to enforce	 Unregistered or unaccredited drug sellers (including itinerant vendors) and retail outlets Private practitioners working from home Public practitioners working from home as private providers Village doctors and traditional healers Unregulated small mining and agricultural companies that provide healthcare to their workers 	Volunteer health workers

Formal private providers have some formal training, accreditation or licensure. ¹⁵ The formal for-profit private sector consists of private hospitals and clinics, pharmacies and registered or accredited drug dispensaries, large corporations and companies that provide their own medical services and private diagnostic facilities. Formal nonprofit providers include nongovernmental organizations (NGOs), faith-based groups and the health facilities they own and operate.

The informal private sector consists of a vast array of outlets run by individuals with little or no formal training. ¹⁵ The informal for-profit sector includes unregistered drug vendors and retailers, private and public practitioners who work from home, village doctors and traditional healers, smaller unregulated companies that provide health services, untrained providers and itinerant drug vendors. Volunteer workers fall in the final category of informal nonprofit sector. Informal providers are responsible for varying levels of healthcare interactions in different settings, from 9% in Kenya to 77% in Bangladesh. ¹⁶ One multi-country study found that informal providers are the source of up to 90% of all healthcare interactions and informal providers are more likely to serve poorer populations. ¹⁶

Formal providers are often easier to include in national malaria surveillance systems because they are regulated by the government and are typically required to submit records of their services. The informal sector may be more difficult to include because of a lack of regulation or enforcement which makes it difficult to obtain records in a timely and coordinated manner.

The size, contribution and makeup of the private sector vary from country to country.¹⁷ In some regions, such as Southeast Asia and some parts of East and West Africa, the private sector is a major, if not the primary, source of healthcare for people across socioeconomic strata. In other regions, such as Southern Africa and some countries in Latin America, the public sector dominates the health system and provides most preventive and curative care.

The types of providers that deliver the most malaria diagnostic and curative services differ widely by country. For example, an analysis of ACTwatch surveys in six African countries found that among children under five years old who sought care for fever, the proportion who first approached the private sector for care varied from 17.5% to 39.8%. In Uganda, private health facilities were a more popular source of fever treatment than pharmacies, drug stores or general retailers. The same was true for Zambia. In contrast, Nigerians were more likely to approach proprietary patent medicine vendors (PPMVs)—a specific type of informal health provider in Nigeria that is popular among the poor—for fever treatment compared to any other type of private health facility. Similarly, in Benin, Madagascar and Zambia more people seek fever treatment from general retailers, pharmacies and drug shops compared to private health facilities.

Additionally, the same multi-country ACTwatch study found that the proportion of survey respondents who bought their artemisinin combination therapy (ACT) drugs from the private sector varied between 8% and 52%. In Nigeria, significantly more individuals bought their ACTs from private pharmacies and drug shops (39%) compared to private health facilities (10.8%).²⁰ Among pharmacies and drug shops, PPMVs were a more frequent source of ACTs than general retailers, itinerant drug vendors and pharmacies combined.²⁴ In Madagascar where 29.2% of children under five bought their ACTs from the private sector, general retailers (13.3%) provide more ACTs than pharmacies or drug stores (10.2%) and private health facilities (5.7%).²¹

The size of the private sector and its overall share in malaria testing and treatment also varies widely among the 34 malaria eliminating countries (Table 1 and Annex 2). For example, in Cambodia, Myanmar and China more than 40% of all malaria cases are estimated to be diagnosed in the private sector. In countries like Swaziland and Zambia where the public health sector dominates, the contribution of the private sector to malaria testing and treatment is much lower.

Challenges for malaria programs

Interviews with key informants highlighted many challenges and complexities malaria programs must address when engaging with the private sector, and we summarize the key challenges here. Public health disease programs are usually designed by the public sector with public providers in mind, often with little consideration of how to include private providers. In addition, the public sector may not have explicit national guidelines for the private sector and may not have systems in place for sharing national guidelines with private providers. National malaria programs rarely conduct outreach to private providers, often because the private sector is loosely organized and hard to access. Even when it is possible to identify and reach the private sector, finding an effective incentive for engagement or authority for enforcement can be a further challenge. Other challenges include difficulties in data verification, limited training in routine surveillance amongst private providers and the need for a reporting system that is timely, systematic and easy-to-use. It should be noted that in many settings a number of these challenges are similar among public providers, but the mechanisms for overcoming them may differ given that public providers are more directly accountable to the government. The primary challenges presented by private providers that our key informants discussed are summarized as follows:

- Private providers are often excluded from the design, planning and implementation of public sector disease programs. Inclusion of the private sector in this process is essential to effective engagement and to ensure feasible approaches are adopted.
- The goals of the national malaria programs and private providers may differ. Private providers may not
 be incentivized to diagnose or report all cases. In fact, a profit-driven model may incentivize private
 providers to overprescribe. In contrast, national malaria programs are primarily interested in ensuring
 accurate case management and reporting.
- The informal private sector is particularly difficult to address due to its size, lack of organization and lack of government engagement. In some settings there may be an association of private sector providers that represent a large group, and in other settings private providers may be linked through social franchises. But in many places there may be hundreds of private sector stakeholders, including pharmacies and drug vendors, who provide huge volumes of treatment but are not linked with one another and whose behaviors are often poorly understood.
- Many private providers do not recognize the value and importance of counting and reporting all cases.
 Drug retailers, for example, may not think in terms of cases at all but are instead concerned primarily with product sales. In addition, when case data are collected and provided, ensuring the data are meaningful and accurate can be difficult.
- A large proportion of private providers have only limited training in accurate diagnosis, prescribing
 and reporting. Training programs can be designed to address this, but turnover and longevity of private
 providers create a challenge to training programs. In addition, literacy and numeracy issues among some
 private providers may hamper training efforts.
- New regulations and protocols may not be communicated to all private providers and providers may choose not follow current regulations and protocols. Changing national government regulations has been a challenge to many private providers who need to keep up with treatment guidelines. Additionally, many informal providers and some formal providers work to some degree outside the law, such as selling medicines they are not allowed to sell and without prescriptions.

Understanding how to effectively address these challenges is key to appropriate private sector engagement. While some strategies have been shown to be effective in multiple settings, the approaches that will be used by countries are highly context-specific. The size and composition of the private sector vary among and within countries which create unique regulatory and logistical challenges for national governments and MOHs when engaging the private sector. Thus, countries must understand the private sector landscape in their own settings by determining the types, relative sizes and geographical distribution of private providers and the services they provide. With this information, countries can better identify solutions that are appropriate and feasible for them.

Table 1. Private sector size, utilization and regulation in selected malaria eliminating and non-eliminating countries*

	Relative Size of	the Private and		Private Sector		<u> </u>	Priv	ate Sector Regu	lation
Country	Number or proportion of private providers or health facilities	Number or proportion of public providers or health facilities	Among children under 5 years who sought treatment for fever, the proportion of individuals who received care from a private provider or health facility	Among children under 5 years who sought treatment for fever, the proportion of individuals in the lowest wealth quintile who received care from a private provider or health facility	Among children under 5 years who sought treatment for fever, the proportion of individuals in the highest wealth quintile who received care from a private provider or health facility	Proportion or number of malaria cases diagnosed by private providers or in private facilities‡	Government agency regulating private providers	Regulations for malaria surveillance in private sector (Yes or No)	Government requirements for malaria reporting
			El	iminating Countrie					
Swaziland	2 mission hospitals, 53 private clinics, 73 mission facilities, 22 industry owned facilities (2012); 1 medical doctor and 3.6 nurses per 10,000 (2013) ²⁵	6 hospitals, 8 public health units, 5 health centers, 162 clinics, 187 outreach sites (2012); 1.3 doctors and 15 nurses per 10,000 (2012) ²⁵	No data	No data	No data	No data	Ministry of Health and Social Welfare and Swaziland Nursing Council ²⁶	Yes	Reactive surveillance system using a toll-free hotline for all notifiable diseases ²⁷
Vietnam	11.5 per 10,000 population (2005) ²⁸	6.7 per 10,000 population (2005) ²⁸	No data	No data	No data	No data	Ministry of Health ²⁹	No ^{30,31}	N/A
				-eliminating Count					
Cambodia	2,572 health facilities (consultation clinics, clinics with 10 beds or more, and polyclinics) in 2004 and 1,372 licensed pharmacies and	1,049 health centers and health posts, 8 national referral hospitals, and 24 provincial referral hospitals	56.10% (95% CI 52.46 - 59.68) ³³	24.31% (95% CI 20.10 - 29.14) ³³	19.31% (95% CI 15.34 - 24.02) ³³	79% ³⁴	Ministry of Health and various health councils	No ³⁵	N/A

	Relative Size of t			Private Sector	· Utilization		Priv	ate Sector Regu	lation
Country	Number or proportion of private providers or health facilities	Number or proportion of public providers or health facilities	Among children under 5 years who sought treatment for fever, the proportion of individuals who received care from a private provider or health facility	Among children under 5 years who sought treatment for fever, the proportion of individuals in the lowest wealth quintile who received care from a private provider or health facility	Among children under 5 years who sought treatment for fever, the proportion of individuals in the highest wealth quintile who received care from a private provider or health facility	Proportion or number of malaria cases diagnosed by private providers or in private facilities‡	Government agency regulating private providers	Regulations for malaria surveillance in private sector (Yes or No)	Government requirements for malaria reporting
	drug outlets (2008) ³²	(2012) ³²							
Mozambique	No data	No data	55.70% (95% CI 34.72 - 74.85) ³⁶	No observations ³⁶	80.01% (95% CI 58.45 - 91.99) ³⁶	0.4% in 2007 ³⁷	Ministry of Health	Yes	Health center reports sent to provincial health directorate ^{38,} 39
Myanmar	17,032 doctors, 2,208 dental surgeons, and 5,979 traditional medicine practitioners (2013) ⁴⁰	12,800 doctors, 802 dental surgeons, and 875 traditional medicine practitioners (2013) ⁴⁰	75% ⁴¹	No data	No data	42.30% ⁴¹	Ministry of Health	No ⁴²	N/A
Zambia	21% of health facilities (2010) ⁴³	79% of health facilities (2010) ⁴³	13.40 (95% CI 11.14 - 16.05) ⁴⁴	9.79% (95% CI 6.32 - 14.87) ⁴⁴	35.71% (95% CI 26.82 - 45.72) ⁴⁴	9.10% ²³	Ministry of Health and various health councils	Yes ⁴⁵	DHIS reporting platform for faith-based and private hospitals ⁴⁵

^{*95%} CI – 95% confidence interval; No data – no data found from published surveys (i.e., Demographic and Health Surveys, Malaria Indicator Surveys or ACTwatch surveys); No observations – no reported respondents (n=0) from specific survey referenced; N/A – not applicable.

[†]The types of private and public providers reported vary by country and by source of data. Most include formal providers only. For private providers, both for-profit and nonprofit providers are included. ‡Private facilities in this column include retail outlets that provide malaria diagnostic services.

Strategies for engaging the private sector

Developing strategies to engage the private health sector, either through incentive schemes, greater communication or policy, is critical for achieving public health goals across a variety of conditions. However, only limited operational and implementation research has been conducted to guide how to effectively engage the private sector. Bustreo and colleagues (2003) provide a helpful framework outside of malaria. In their paper, they describe the primary available strategies for incorporating private sector providers to achieve positive child health outcomes across a range of conditions. These strategies include: (1) contracting private providers to provide specific services, (2) social marketing, (3) regulations and setting standards and (4) information dissemination or training.³ Here we discuss these strategies in addition to the concept of social franchising.

Contracting is a means to directly involve private providers in the implementation of public sector disease programs and to engage the private sector to make publicly funded services "more accountable, transparent, and efficient." Contracting to private providers may include utilizing public funds to engage private entities to deliver specific types, qualities and quantities of services. Contracting of health services has been successfully conducted for the provision of nutrition services through community nutrition workers and NGOs in Senegal and Madagascar, a project that led to substantial decreases in malnutrition. Contracting was also successfully employed to provide equitable child health services in Cambodia through NGOs. Commonly raised potential difficulties with contracting include limited ability to take to scale, cost effectiveness compared with government services, increased inequity in service delivery, government's limited capacity to manage contracts and financial sustainability. However, a review of ten health contracting experiences found them to be highly effective at achieving rapid improvements in service delivery, to be scalable, cost effective and able to increase coverage among the most marginalized groups. Contract management by government agencies is a potential challenge, but as demonstrated by the Senegal, Madagascar and Cambodia experiences, it can be done effectively. Financial sustainability is a remaining concern subject to government and donor financing, but in these examples initial contracts were either continued or expanded.

Social marketing is one mechanism to align the profit incentive of the private sector with the broader goals of national programs. Social marketing or commercialization of health products is conducted to expand delivery of key interventions to target populations and requires actions to make the interventions or services more profitable and therefore appealing to private providers. This frequently involves a substantial subsidy on the marketed product so that they are affordable for consumers and more likely to be sold by private providers. A prominent example is the subsidization of ACTs through the Affordable Medicines Facility—malaria program, which has shown varying success in improving access and affordability of frontline antimalarials.^{51,52} Social marketing strategies have been extensively used to increase demand and use of insecticide-treated bed nets (ITNs) and to promote hand-washing practices.³ However, these strategies have shown varying effectiveness and, in the case of ITNs, varying ability to achieve equity and reach those most at risk.^{53,54}

Social franchising is a related mechanism for linking private providers to provide and market socially desirable goods. Social franchising has been successfully employed in a number of settings whereby networks of private sector providers are connected through formal agreements, the end result of which is social rather than financial gain.⁵⁵ In this mechanism designed to improve quality and consistency of care, individual providers are incentivized to join a network of franchises through the creation of brand identity, mass marketing campaigns, access to commodities below market rates and trainings. Throughout their engagement, franchised providers are trained and supported to provide specific services and given access to data and feedback to improve their practices.⁵⁵ This feedback is apparent from both provider and client perspectives. In Myanmar, providers who joined the Sun Quality Health (SQH) network cited social responsibility for serving the poor as a primary

motivation.^{56,57} Social franchising through this network has resulted in increased client volumes, due to perceived higher quality and availability of effective and affordable drugs.⁵⁶

Regulation through the establishment of laws, policies and standards is a potential means to ensure appropriate case management and reporting in the private health sector but requires verification that standards are followed. Regulation includes creating specific diagnosis and treatment protocols, licensing and accrediting providers, creating price controls for health services, regulating pharmaceuticals and essential drug lists, regulating private insurance, requiring notification of diseases, executing drug quality standards and involving private providers in establishing standards. However, developing countries often allocate insufficient resources to enforcing regulations and there are often gaps in regulatory frameworks such as infrequent regulatory inspections, lack of heavy sanctions and unspoken permission of local regulatory staff. S8-60

Training of private sector providers may be one of the more operationally feasible approaches to improving private sector case management and reporting and has been shown to improve adherence to national guidelines for antimalarial prescription and to improved prescription behaviors by private practitioners in integrated management of childhood illnesses. ^{3,61–63} Training and provision of subsidized commodities, such as ACTs and RDTs, is commonly reported by providers as a means to improve the stature of their business. ⁶⁴ Private health providers can also be included in the design and implementation of training. However, reviews of training interventions reveal that training alone may be insufficient if market-based strategies aligned with a provider's incentives are not employed at the same time. ⁶⁵ Several studies have documented this gap between knowledge and practice, especially for informal private providers such as rural drug vendors. ⁶⁶ Combinations of interventions that reinforce each other are likely the most effective. A review of the literature suggests effectiveness is greatest when training is ongoing rather than one-off and when integrated with social marketing approaches, referral systems and increased local regulatory oversight. ⁶⁵

Examples of private sector involvement in disease surveillance

Several mechanisms have been employed in different settings to integrate private providers in disease surveillance systems. In general, all healthcare facilities such as clinics, hospitals and laboratories that are registered, accredited or monitored by a country's MOH are required to submit routine statistical reports on specified indicators to a local or national authority.⁶⁷ This may include reports on reproductive health procedures, data on the leading cases of outpatient and emergency services, the leading causes of death, private laboratory test results and other health data.^{68–72}

In some countries, certain private for-profit and nonprofit providers are seamlessly integrated into the national HMIS. For example, in Zambia health facilities run by the Churches Health Association of Zambia (CHAZ)—a group of Christian organizations that provides over 35% of healthcare in the country and implements malaria control activities in 22 districts—and other large hospitals submit monthly morbidity and mortality data to the national HMIS.^{73,74} A 2007 assessment of the Zambian HMIS found that reporting completeness and consistency was adequate across most health indicators.⁷³ Angola⁷⁵, Kenya⁷⁶, South Africa⁷⁷, Tanzania⁷⁸, Uganda⁷⁹, Zimbabwe⁸⁰ and other countries also receive some HMIS data from the private sector, but reporting completeness among private health facilities is variable. In Uganda, facility-based reporting completeness was 85% in 2011 and in Tanzania reporting completeness among private facilities was 54.8%.^{81,82} In South Africa, private providers do not always report notifiable diseases to the Department of Health, including malaria, where only 26% of cases diagnosed in the private sector were reported.^{77,83}

Disease-specific surveillance systems offer another model for integrating the private sector.^{75,76,78,84,85} Many of these surveillance systems were established through donor funding and are now run by MOHs. For example in

Kenya, the National AIDS/STD Control Program engages in significant private sector reporting because the release of key commodities is tied to case reporting.⁷⁶ The Division of Malaria Control at the Kenyan MOH also runs a separate surveillance system with five facilities in epidemic-prone areas reporting regularly on disease burden.⁷⁶ However, in some cases these parallel surveillance systems cause fragmentation due to different reporting formats and timeframes and strain limited human resources available to manage these reporting systems.⁷⁸

While standalone tuberculosis (TB) surveillance systems still exist, most countries have included TB surveillance in their national HMISs where the private sector is an active participant.⁸⁶ This was primarily driven by the adoption of the Stop TB Strategy in 2006 which clearly specified that countries must engage all providers that provide TB care, including those in the private sector.⁸⁷ Thus, several public-private mixes (PPMs) were established between national TB programs and private providers that not only addressed appropriate treatment of TB but also integrated case reporting. The annual Global TB Report published by the World Health Organization (WHO) is able to track the number of TB cases notified by private care providers and the contribution of PPMs to total TB case notifications.⁸⁸

Another common method of capturing private sector surveillance is by establishing a list of notifiable diseases. A notifiable or reportable disease is any disease or medical condition that medical providers and laboratories are required by law to report to local or national authorities. ⁸⁹ Diseases are made reportable if they are of significant public health importance and if the frequent gathering of data on individual cases can help prevent or control the disease. ^{90,91} Most notifiable diseases are rare or vaccine-preventable communicable diseases, such as polio, measles and malaria in elimination settings, but a number of non-communicable diseases such as cancer are reportable to cancer registries. The list of notifiable diseases varies from country to country, and in countries with decentralized health systems, different states or provinces may establish their own list of notifiable diseases while still adhering to national guidelines. ^{92–94}

Making a disease notifiable can improve surveillance, but it is not a perfect system. Many countries have documented varying levels of reporting completeness (with completeness rates ranging from 2% to 95% in different studies) and timeliness among public and private providers, ^{69,89,95–100} both of which are critical issues for disease control and elimination. Several barriers and facilitators have been identified in reporting notifiable diseases. A common barrier that has been documented in studies among healthcare providers in the U.S. ¹⁰¹, U.K. ¹⁰², Iran ¹⁰³, Syria ¹⁰⁴, Nigeria ^{105,106}, South Africa ¹⁰⁷ and Taiwan ¹⁰⁸ is poor physician knowledge about which diseases are notifiable and the proper procedures and channels to follow when reporting a disease. Another barrier raised by both private and public providers is the length of time required to fill out the forms to report a disease, which many consider an added burden to their work. ^{103,107–109}

To address these barriers, a number of interventions have been implemented, including posting a condensed list of notifiable diseases in health facilities, making reporting forms widely available to providers, administering training and retraining to health workers on the process of disease notification and providing regular feedback to providers about how their data is used. 94,104,105 One facilitator of notifiable disease reporting is the use of electronic or Internet-based reporting systems, which have been shown to improve completeness and timeliness in different settings. 94,110 Another facilitator is appropriate incentivization. In Taiwan, linking notifiable disease reporting to national health insurance reimbursements (i.e., "the stick") and a small remuneration (i.e., "the carrot") has significantly improved reporting completeness and timeliness. 111,112

The contribution of the private sector to disease surveillance in other elimination programs has varied. During the smallpox eradication campaign in 1965-1980, private providers helped to increase vaccination rates in the general population. However, most of the eradication activities such as active case detection (ACD) and

epidemic containment were carried out by centralized health systems within countries that were typical of that period with heavy assistance from the WHO.^{113,114} There are also examples of private industries assisting the eradication campaign, particularly to reach high-risk populations. For example, in the final stages of the smallpox eradication in India, an iron and steel company in Bihar state provided significant materials, personnel and management resources for ACD and vaccination campaigns after they were informed by WHO that the town the company was operating in was a major source of smallpox.^{115,116}

For the polio eradication campaign that continues today in Afghanistan, Nigeria and Pakistan, the private sector has taken a more active role and has been a key partner in polio elimination in different regions. Private providers from the formal and informal health sectors have been tapped as vaccinators and surveillance officers in many settings. Many private companies have donated personnel, vehicles, facilities and financial support for training and vaccination programs. Last, private providers have contributed to the timely identification of final cases of acute flaccid paralysis, allowing public health officials to respond appropriately. Escause the private sector is used more widely in many countries today, experts believe that involvement of the private sector in disease surveillance is a key feature of any disease eradication program and that barriers that hinder private sector reporting of cases must be addressed. 119–121

Country case studies

The following case studies examine different country approaches to private sector engagement in malaria surveillance. Here, we discuss both eliminating and neighboring, non-eliminating countries, including Swaziland, Vietnam, Cambodia, Mozambique, Myanmar and Zambia. This section describes the private sector in these countries, quantifies the use of the private sector for general malaria services, highlights various strategies to engage the private sector and discusses the successes and challenges of these strategies.

A. Eliminating countries

Swaziland

Malaria in the Kingdom of Swaziland has declined significantly in the past decade, from 4,005 cases in 2000-01 to 369 in 2011-12. Only the western half of the country is receptive to malaria, and the National Malaria Control Program (NMCP) attempts to follow-up every case detected in the receptive area and conduct reactive case detection.

In Swaziland, the private sector consists of hospitals, private, industrial and NGO clinics and pharmacies and comprises approximately 10 - 15% of Swaziland's health sector. One hundred and twenty-eight private facilities were identified in a service availability mapping evaluation, and 93 of these facilities were identified as offering any malaria services. The majority were private clinics, NGO clinics and industrial clinics associated with sugar plantations. 124

The majority of malaria patients in Swaziland use public health facilities where they receive an RDT and are prescribed ACTs. Following a positive RDT, the MOH mandates that all health providers, both public and private, report the case to the Infection Diseases Notification System (IDNS), a system developed and managed by the NMCP with support from the Clinton Health Access Initiative (CHAI), by phone within 24 hours. However, an assessment of reporting found that while "greater than three-quarters of facilities reported to the HMIS system, only slightly more than half reported to [IDNS]." 124

Swaziland's NMCP has made significant progress in engaging private sector health facilities in Swaziland. After trainings and awareness-raising, members of the private sector are now instructed to report malaria cases to the

IDNS in the same manner as public health facilities. When reporting a case, the private provider's name is recorded to ensure that private sector reporting is properly monitored. In addition, after discussions between the NMCP and private sector representatives, the NMCP provides RDTs and ACTs to private facilities free of charge and NMCP program officers make regular visits to private providers to address any difficulties with reporting.

Another means of engaging the private sector in Swaziland is through private companies that operate their own health facilities. Sugar cane plantations, which have work sites that may be a great distance from the closest public facility, are actively involved in the malaria program. The plantations report cases to the IDNS, and they receive trainings on malaria elimination strategies, national case management and surveillance guidelines. They have also contributed to malaria elimination through the purchase of chemicals for indoor residual spraying (IRS), which the NMCP spray teams employ on plantation buildings.

One area that still requires active engagement is the inclusion of pharmacies in malaria surveillance. In Swaziland, pharmacies do not distribute ACTs without a prescription, according to our interviews. If the patient does not have a prescription, the pharmacy can perform an RDT and prescribe medication after a positive result. Despite their role in malaria diagnostics and treatment, they have not yet been actively engaged in surveillance efforts in the same manner as private healthcare providers.

In 2013, the NMCP and CHAI worked together to assess capacity, barriers and incentives for engaging private sector health providers for malaria elimination. The results of this assessment guide the NMCP's private sector engagement strategies described above. For example, previously the NMCP offered malaria trainings, but members of the private sector rarely participated because spending three days at a training was not feasible. To address this, the NMCP now visits private health facilities monthly to offer one-hour malaria trainings that better fit the schedules of those facilities. 124

During the 2013 CHAI and NMCP assessment, the NMCP learned that while in general, the private sector is eager to participate in malaria elimination, the lack of knowledge about how to effectively engage with the MOH and report in a systematic manner is an obstacle to effective inclusion of the private sector. Most private sector representatives were not familiar with the IDNS, and many were unaware that the purpose of reporting a case is to trigger a community level investigation. However, nearly all non-reporting health facilities expressed a willingness to report to both HMIS and IDNS.¹²⁴

What has been most challenging is ensuring that the private sector and the MOH have a voice in building the system for private sector malaria reporting. It was essential for these groups to sit together, discuss their needs and capacities and for the MOH to change the way they do some things (e.g., give trainings) rather than mandate that the private sector participate in the existing system. Another challenge is that a bill governing health facilities does not exist, thus the MOH has no power to sanction health facilities that refuse to report and there is no method in place to incentivize reporting. Additionally, there are no guidelines for engaging the private sector, and decisions are made according to the needs of each health facility.

Swaziland is an excellent example of the value of engaging the private sector directly in discussions to ensure that private providers understand their role in malaria elimination and that the systems and programs in place meet providers' needs. Now, when making programmatic decisions about malaria elimination and surveillance, Swaziland includes both public and private health facilities in their planning and implementation to help ensure that their surveillance data are complete and accurate.

Vietnam

Vietnam has reduced its malaria burden significantly and consistently in the last decade. In 2013, there were estimated 35,406 cases of malaria in the country, which is less than half the number of cases in 2006. ¹²⁵ In contrast, malaria deaths went up to six in 2013 compared to zero deaths in the previous year. ¹²⁵

The private sector is ubiquitous in Vietnam. The public sector provides most institutional and specialty care in the country (e.g., birth delivery services)^{126,127}, but the private sector delivers over 60% of all outpatient care, particularly for young children.^{128–130} In some areas, the number of private providers (including pharmacies and drug vendors) is double that of public providers and facilities.²⁸ For diseases such as TB, as many as 80% of individuals use the private sector for care¹³¹, and among patients who are diagnosed with TB in the public sector, approximately 50% of them first sought care from a private provider.^{132,133}

The Malaria Information System (MIS) in Vietnam currently does not collect data from the private sector, thus it is unclear what proportion of malaria patients seeks care from private providers. The National Institute of Malariology, Parasitology and Entomology (NIMPE), however, aims to integrate the private sector into disease surveillance.³⁰ NIMPE is currently piloting a district-level web-based reporting system through a grant received from the Global Fund to Fight AIDS, Tuberculosis and Malaria that will automate monthly reporting of routine cases, as well as vector control activities, stocks of malaria supplies and information, education and communication (IEC) activities. Reporting from individual facilities is conducted via phone and paper records to the district level, where it is entered into the web-based system. However, private providers are still excluded from this system.^{30,134}

While data on stock quantities, IEC and vector control activities are generally complete, malaria morbidity and mortality data received by the MIS are less accurate. A retrospective study (1999-2001) that assessed the data quality of the MIS found that the MIS missed 80 to 95% of malaria cases detected through ACD (consisting of weekly visits to obtain blood samples) and up to 90% of cases detected through passive case detection (PCD). The researchers also found that the number of malaria cases missed through PCD was proportional to the number of active private providers in the country, which suggests that the MIS is missing a substantial number of cases because of the poor integration of private providers and health facilities into the disease surveillance system.

134

Despite the poor integration of the private sector in disease surveillance, Vietnam has a number of successful public-private collaborations to improve access to essential health services and commodities that can serve as a good foundation for improved case reporting. For example, Vietnam has addressed a projected \$45 million contraceptive budget shortfall by embracing a total market approach for contraceptives. This entails the national government working closely with private sector stakeholders to understand market demand and manage targeting of resources and supplies. Additionally, the creation of a multisectoral group, which includes the commercial sector, to oversee the monitoring and evaluation of the contraceptive market will be critical to meet changing market demands. Demonstrating success in meeting demand across the public and private sectors would be of particular interest for malaria programs.

Vietnam also has examples of public-private partnerships in TB care, which has been shown to improve case detection of new smear-positive cases but has met with mixed success in terms of treatment outcomes. 136–138

Population Services International (PSI) Vietnam is using social franchising strategies to improve the access and quality of other priority public health issues including reporting. Under the brand name "Good Health, Great Life," 150 private clinics are franchised in four provinces and have a contractual agreement to uphold franchise standards including maintaining national critical health services, reporting monthly results and participating in

trainings and meetings.⁵⁵ Private clinics benefit by being able to promote the quality brand and additional trainings. The government benefits by having private providers comply with national guidelines for health services and reporting. While none of the social franchise programs in Vietnam currently provide malaria testing and treatment, organizations like PSI Vietnam are consulting with the NMCP to understand how they can apply their core competencies in behavior change communication (BCC), product marketing and social franchising to improve malaria control efforts, including improved surveillance within the private sector.

Vietnam has several successful examples of engagement with the private sector for TB and family planning, which provides an opportunity to learn from those experiences and apply them to malaria testing, treatment and case reporting. The government should leverage the strengths of the private sector, acknowledge all stakeholders involved, coordinate across many private providers and convene stakeholder meetings to provide outreach and education on the importance of malaria surveillance. Efforts to include private providers will need additional supervision systems and oversight to monitor the testing, treatment and reporting of cases.

B. Non-eliminating countries

Cambodia

Cambodia has made significant gains in reducing malaria morbidity and mortality. In 2013, 24,130 presumed and confirmed malaria cases were reported, along with 12 malaria deaths. Compared to figures from 2012, malaria cases in Cambodia have been reduced by more than half and malaria deaths reduced by more than two thirds.

The primary source of healthcare in Cambodia is the private sector, constituting an estimated 80% of all health treatment. Approximately 70% of malaria patients reported seeking treatment in the private sector. Private pharmacies are often the first point of contact for the majority of ill individuals. The private sector in Cambodia includes both registered providers (pharmacists, doctors, nurses) and unregistered providers (drug sellers and itinerant vendors) in addition to small and large private companies such as agriculture and construction enterprises that provide health services to their workers.

The private sector, which is largely unregulated in Cambodia, provides approximately 75% of antimalarials in the country which are supplied by PSI.¹³⁹ Local village vendors have been found to be the most common source of malaria drugs, followed by private health workers and public health facilities. The National Center for Parasitology, Entomology and Malaria Control (CNM), has increased efforts to regulate and monitor private drug sellers in order to control *Plasmodium falciparum* artemisinin resistance, which was first documented in the country.¹⁴¹ As part of the regulation efforts, CNM has created a bureau dedicated to ensuring that providers are registered and to increase enforcement of non-registered providers selling medicines including artemisinin monotherapies. The Cambodian Government, with support from the U.S. government, has been effective in regulating illegal outlets selling antimalarials by closing the number of outlets by 65% between 2009 and 2010 from 1,081 to 379, respectively.¹⁴² Additionally, the Department of Drug and Food within the MOH has drug inspection police who monitor private pharmacies on a regular basis and sample malaria drugs in both the public and private sectors to ensure quality of antimalarials and prevent the sale of monotherapies.¹⁴³

Evidence generated by ACTwatch outlet surveys has supported decision-making in Cambodia with regards to drug policy and strategies for drug implementation and scale-up, including engagement with the private sector.¹⁴⁴ For example, in an effort to shift the private sector towards more formal regulated outlets, the unregulated private sector antimalarial-stocking outlets have been reduced to 43% from 70% between 2009 and 2013.¹⁴⁵ This experience has been useful for Cambodia to understand private sector market composition over time, and can be applied in other settings to monitor policy change effects.

Cambodia was the first country to pilot and scale-up the provision of subsidized ACTs in the private sector. PSI has provided malaria services through the private sector in Cambodia since 2003. This includes distributing and subsidizing malaria RDTs and Malarine, a prepackaged ACT (artesunate plus mefloquine), which accounts for 75% of antimalarial drugs sold in the country. PSI's experience supporting large-scale provision and use of ACTs in the private sector shows that it is possible to implement. This experience has also demonstrated that routine interaction and trainings with the private providers must be included to develop relationships with other stakeholders and assure provider use. Despite this success, a challenge will be to identify the appropriate financial incentives to achieve the desired provider and consumer behaviors for diagnosis and quality treatment, particularly in the face of a declining malaria caseload. Furthermore, incentives will need to be tailored for the context in which they are required.

In Cambodia, it is challenging to track patients that visit private providers so many are lost to follow up, making it difficult to ensure that treatment was successful. To address this, a short message service (SMS) alert system was implemented for village malaria workers, CNM and its partners including Malaria Consortium and other groups. This is a PPM project that aims to train private providers on appropriate diagnosis, treatment and referral procedures. 146 Targeting areas with the highest risk of drug resistance, the pilot referral system was implemented with more than 100 private providers to give a more accurate picture of the malaria burden and avoid duplication of registered cases in the public sector. If a private provider at a private clinic suspects a malaria case, he/she can SMS message the referral slip number and patient's phone number to the database. When the patient arrives at the public clinic, their referral information has already been captured in the database and can be matched to the original private clinic referral. This allows the CNM to account for patients at public facilities by tracking referrals to estimate caseload and track commodities by matching diagnostics to treatment. Early results indicate that 65% (104 of 160) of referrals reached the public sector. 147 Only nonfinancial incentives such as trainings and completion certificates were provided to the private providers, and may have contributed to fewer referrals overall based on expected caseload. The SMS referral system is an innovative way to enable private providers to participate in patient care while adhering to national guidelines. Partnering with telecommunication companies was a key component to ensure that all SMS messages were sent free of charge. Despite the success of this system, challenges remain, including not knowing whether all patients visiting the private providers and needing to be referred actually have been. Additionally, the referral system does not capture patients visiting providers that are not in the referral network.

To strengthen the linkages between the private and public health sectors and thereby improve health outcomes, the CNM commissioned PATH to develop a PPM model in two Cambodian provinces. ¹⁴⁸ The PATH PPM aimed to build partnerships and linkages between the public and private sectors to improve coordination and reporting. The project implemented regularly scheduled meetings between these two stakeholders to discuss the benefits and challenges experienced by private providers, particularly those are unregistered and informal which provide malaria services. Additionally, more than 250 private providers were trained on appropriate malaria diagnosis, treatment and referrals. Through this collaboration, trust between the public and private sectors has been established to facilitate improved communication.

The government of Cambodia has developed a malaria control policy framework that encourages partnerships between public and private sectors. The large number of private providers is a challenge to manage for the CNM. How to best incentivize private providers to participate in public sector treatment and reporting is not well understood and only non-financial incentives (i.e., trainings) have been included. Given that the demand for private sector care is so high in Cambodia, acknowledging and accepting their importance and working closely to partner with private providers is the best means to encourage their participation and adherence.

Mozambique

In 2013, there were over 3.9 million presumed and confirmed malaria cases and over 2,900 malaria deaths in Mozambique. Compared to 2007, Mozambique has reduced its malaria cases by almost 40% while malaria deaths have increased by almost 70%. 125

The private healthcare sector in Mozambique is relatively small, primarily comprised of health facilities operated by private industry and private pharmacies that sell RDTs but not ACTs. Many privately-owned health facilities are funded by donors who choose to channel funding into NGO-run health facilities rather than the public sector. Currently, there are no regulations that mandate private sector participation in the national surveillance system, although malaria is a reportable disease. In addition, there are no existing channels for private sector health facilities to report malaria data routinely.

Involvement of the private sector in the malaria surveillance system is currently under discussion at the MOH, and guidelines for their involvement may be included in the next Health Sector Strategic Plan, which will cover 2020 - 2025. Initial steps implemented include identifying existing private sector health facilities.

Private industry healthcare is the most successful example of private sector activities in Mozambique. Some coal mining and natural gas companies provide healthcare to their workers, including malaria prevention, testing and treatment. They have a vested interest in keeping their employees healthy, thus companies engage in malaria surveillance and treatment—including tracking malaria commodities and cases—and conduct parasitemia or baseline studies, the results of which have been shared with the Ministério da Saúde [Ministry of Health] (MISAU).

One example of private companies successfully engaging in malaria control includes the mining companies Anadarko and Vale who are beginning to work with Malaria Consortium to address malaria in the communities around their worksites. They have partnered to implement projects that address health challenges faced by surrounding communities within the province where they work, particularly malaria.

There are several challenges to engaging the private sector in Mozambique. One significant challenge shared by a key informant is the political and financial influence of private companies within Mozambique, which may make the government hesitant to ask for or mandate reporting. However, this perception was not universal among interviewees. Another challenge to engaging the private sector is when there is a conflict between the aims of the private sector that implements corporate social responsibility projects and the aims of MISAU's strategic plan for malaria. This occurred with the Goodbye Malaria project, which was funded primarily by Nando's, a South African restaurant chain. This project began with a pre-conceived idea of what was needed, and rather than consulting MISAU or others working in malaria control, the project implemented activities that did not follow national guidelines and at best were not a good use of resources, such as conducting IRS with insecticides to which mosquitoes were resistant.

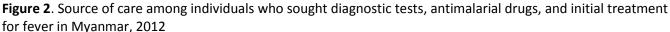
While Mozambique is at the beginning stages of engaging the private sector in malaria surveillance, the potential inclusion of this work in the national strategic plan is encouraging. Given the challenges faced by Mozambique's public health facilities, including frequent commodity stockouts and lack of electricity and running water, involvement of the private sector could significantly increase access to quality health services. Additionally, one company's partnership with an NGO currently working on malaria in the country could be a promising example of how companies can engage in corporate social responsibility projects around malaria by relying on NGOs with local experience and existing relationships with the NMCP.

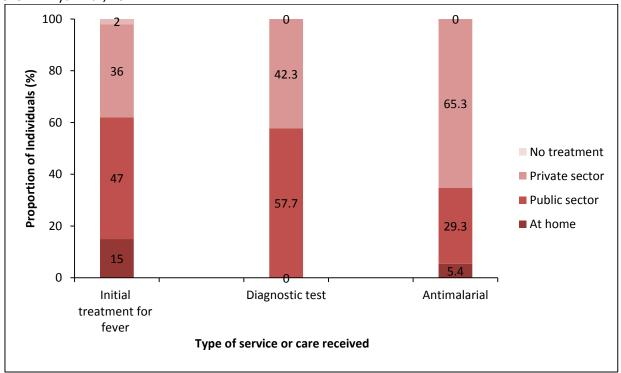
Myanmar

More than 50% of malaria cases and about 75% of malaria deaths in the Greater Mekong subregion occur in Myanmar. ^{152,153} In 2013, 333,871 presumed and confirmed malaria cases were reported in the country, along with 236 malaria deaths. ¹²⁵

The private sector in Myanmar is the dominant healthcare delivery system. It is estimated that about 80% of all care in Myanmar is provided by private providers which include physicians, midwives, traditional healers and health facilities run by faith-based organizations and NGOs. While the public system in Myanmar is highly structured and provides most of the specialty and inpatient care, private providers are the largest source of ambulatory care in the country and includes reproductive health services and infectious disease diagnostics and treatment. 42,154–156

While there have been conflicting findings about the relative contributions of the public and private sectors in overall malaria testing and treatment in Myanmar^{41,157}, an ACTwatch survey conducted in 2012 concluded that private clinics and retail outlets are a more common source of antimalarials compared to the public sector (Figure 2).





Adapted from PSI Myanmar. Household survey: baseline – the Republic of the Union of Myanmar 2012 AMTR survey report. PSI Myanmar: November 2013.

Myanmar has one of the most active social franchising programs globally through the work of PSI. PSI has been an active organizer of private providers in Myanmar for over two decades and has emerged as one of the largest providers of healthcare services and products in the country. PSI manages two private provider networks in Myanmar that provide primary care, family planning and reproductive health commodities and services, malaria diagnostic and treatment services, among others. SQH is composed of physicians and advanced health professionals and serves primarily urban and peri-urban populations. Solutions Sun Primary Health (SPH) is composed

of lower level health professionals such as midwives.¹⁶⁰ In 2013, over 3,300 private providers were registered in these two networks.¹⁶¹ SQH and SPH contribute significantly to malaria diagnostics and treatment in Myanmar. In 2013 alone, these two networks tested approximately 350,000 suspected malaria cases and treated approximately 50,000 confirmed cases.¹⁵⁸

As part of the Myanmar Artemisinin Resistance Containment (MARC) project funded by the Three Diseases Fund and led by the MOH, the Myanmar Medical Association (MMA) has procured RDTs and rolled out their use, conducted mobile visits to reach at-risk populations, trained village health workers who conduct community-based malaria control, and recruited general practitioners to several townships previously without providers. ^{162–164} MMA, which boasts a membership of over 17,000 registered medical providers, also provides training and refresher programs to its members on current malaria treatment guidelines. ¹⁶⁵ MMA is also working with Malaria Consortium and other partners to roll out integrated vector management and BCC interventions in pilot communities. ¹⁶⁶

A key component of MARC is the Artemisinin Monotherapy Replacement (AMTR) project co-funded by the Bill & Melinda Gates Foundation and the U.K. Department for International Development and implemented by PSI. Initiated in 2011, AMTR aimed to replace oral artemisinin monotherapy (AMT) sold in the private sector with quality-assured ACT (QAACT).¹⁶⁷ This was achieved by working with two licensed drug distribution companies in Myanmar, AA Pharmaceuticals and PolyGold to halt the importation of AMT and implement a nationwide ban on AMT sales. These distributors were then given access to subsidized QAACT (artemether lumefantrine), and as of November 2014, over 1.3 million QAACTs have been sold to these two distributors. 168 PSI also conducted medical detailing to private pharmacies, itinerant drug vendors and general retailers by sending promoters to explain the importance of QAACTs and encourage its use in fever case management. Collectively these drug sellers provide 21% of initial fever treatment, 15.7% of treatment for malaria diagnoses and 13% of all antimalarials in Myanmar. 41 Through a public communication campaign, consumers were also educated about QAACTs to increase demand. The campaign focused on the pandoma logo, the quality-assurance seal used on ACTs approved by the WHO and the government. As of June 2013, AMTR has increased the availability of ACTs to 63% from 27% in 2012 among private drug outlets. 168 Additionally, the market share of ACTs has increased relative to AMTs. After nine months of AMTR implementation, over 73% of all antimalarial drugs sold in the pilot townships were ACTs. 168 As part of the second phase of the project, PSI is planning to introduce RDTs to the private sector and improve the rational use of QAACTs.

Myanmar is also another example of a country with active engagement with private industries such as palm oil and rubber plantations, prawn farms, gold panning and gem mining, all of which employ a significant number of mobile laborers, a group that is at higher risk of contracting malaria. ^{42,169} The NMCP assists these companies and provides technical guidance on developing their diagnostic and treatment services, BCC interventions and prevention strategies for malaria among their workers. In return, the NMCP seeks malaria surveillance data from these private companies, although it remains unclear if case reporting already takes place on a regular basis. ⁴²

Challenges with fully engaging the private sector remain, however. NGOs and private providers are not formally integrated in the national HMIS, although efforts to change this are underway.⁴² In 2011, a new case reporting system was adopted by the NMCP which utilized a new form that NGOs were mandated to use.¹⁷⁰ The NMCP is now developing guidelines and tools, including mHealth solutions, to standardize case data reporting among public and private health workers at every township and to facilitate rapid and complete reporting.¹⁷¹ PSI has also mapped over 10,000 drug outlets in pilot townships where it aims to roll out the use of District Health Information Software 2 (DHIS 2) through mobile technology for routine data collection, entry and reporting. This project will be rolled out in select townships in eastern Myanmar in 2015 and scaled up the following year.

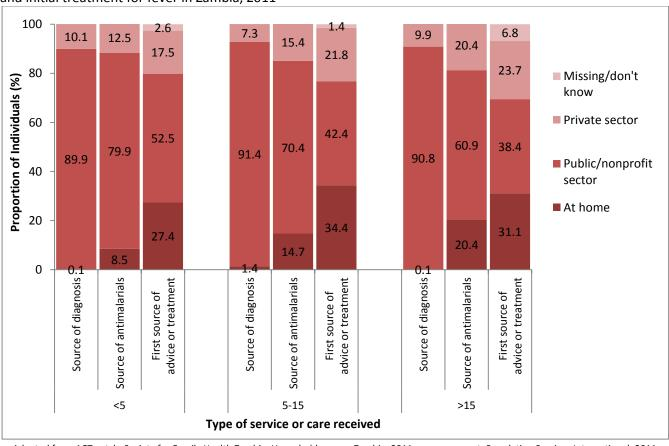
Zambia

Zambia remains one of the highest burden countries for malaria. In 2013, over 5.4 million cases of presumed and confirmed malaria cases were reported, along with 3,548 malaria related deaths. The number of cases in 2013 has been the highest since 2000.

Zambia's healthcare system is composed of a decentralized public health system and the private sector. The public health system is managed by the MOH and serves as the main provider of healthcare services. A significant number of public health facilities, however, are run by CHAZ, an aforementioned association formed in 1970 by 16 Catholic and Protestant groups. ¹⁷² CHAZ is funded largely by the MOH and provides approximately 35% of healthcare services in Zambia. ^{172,173}

The private sector—comprised of for-profit hospitals and clinics, employer-owned and NGO-based health facilities, pharmacies, drug stores, and general retailers or shops—is a less significant source of healthcare in Zambia. In 2009, there were only 432 registered private medical providers in the country and only 14% of the 1,882 formal healthcare facilities were privately owned and operated in 2010. 43,174 Private providers, however, deliver antenatal, child, and maternal care, HIV/AIDS prevention and treatment, contraception commodities and service and immunizations to many Zambians, 44,175,176 and evidence suggests that compared to the public sector, the private sector provides equal or greater quality care. 177

Figure 3. Source of care among individuals in various age groups who sought diagnostic tests, antimalarial drugs, and initial treatment for fever in Zambia, 2011



Adapted from ACTwatch, Society for Family Health Zambia. Household survey, Zambia, 2011 – survey report. Population Services International: 2011.

The latest ACTwatch survey has found that across all age groups, the majority of Zambians first utilize the public sector for advice or treatment of fevers (see Figure 3).²³ The public sector is the primary source of diagnosis for fevers and antimalarials, a finding that has been reported in several national malaria indicator surveys.¹⁷⁸ In contrast, less than a quarter of Zambians approach the private and non-profit sectors for advice or treatment of fevers, thus they serve as a less significant source of fever diagnoses and antimalarials.²³

Despite the less central role that the private sector plays in the Zambian health system, several efforts have been made to integrate them into national disease programs or expand their reach in the communities they operate. For example, the Zambia Access to ACTs Initiative (ZAAI) funded by UK Department of International Development and the World Bank was implemented in 2011 to explore the regulation of private drug shops in rural and remote areas. ¹⁷⁹ Subsidized ACTs and RDTs were sold to wholesalers and distributed to accredited private drug sellers in pilot districts through normal distribution channels. After the 10-month pilot study, 50 health shops were accredited, more than 22,430 people were tested for malaria, and over 7,764 people were treated with effective antimalarials. ¹⁸⁰ Access to and affordability of ACTs in the private sector increased, as well as the diagnostic capacity of drug sellers, and the use of ineffective antimalarials decreased. Additionally, it was found that care-seeking for children in public and private facilities increased among pilot districts compared to control districts. ¹⁸¹

Because the provision of subsidized commodities was tied to record-keeping, most drug shops maintained records of the number of ACTs they dispensed and the results of the RDTs used. These records were accessible to district health officers, but it is unclear if they routinely collected or used this data. Similar drug shop accreditation programs such as the accredited drug dispensing outlets in Tanzania also incorporated guidelines for improved record-keeping on drug consumption quantities, patient-related data, adverse drug reactions and product losses due to drug expiry.^{182–184} These efforts were shown to be effective although the data were never communicated to any health authority.¹⁸⁵

Recognizing both the success of ZAAI and the limitations of current regulations, the Pharmaceutical Regulatory Authority (PRA) in Zambia proposed amendments to the 2004 pharmaceutical law.¹⁸¹ In 2013, the Medicines and Allied Substances Act was passed by the Zambian Parliament that allows the PRA (which has been renamed to the Zambian Medicines Regulatory Authority) to register and issue licenses to health shops, allowing these sellers to stock and sell drugs from a prescribed list including ACTs.¹⁸⁶ This change will help increase access to quality-assured RDTs and ACTs in areas where health shops operate but will pose a new challenge for malaria surveillance.

Private companies have historically played a large role in malaria control. A recent assessment has measured the impact made by malaria prevention and control programs of three private companies in Zambia (i.e., Zambia Sugar Plc, Mopani Copper Mines Plc, and Konkola Copper Mines Plc). These companies, which implemented IRS, distributed ITNs, and detected and treated cases, coordinated their efforts closely with the National Malaria Control Centre of Zambia. The assessment found that over the period 2000-2009, annual malaria cases decreased by 94% and over 108,000 malaria episodes and 300 deaths were averted in the areas they work. ¹⁸⁷ In addition, malaria-related workdays lost and healthcare spending decreased by 94% and 76% respectively. To build on the successes of these companies, engagement with the Zambia Association of Chambers of Commerce and Industry is underway to expand malaria control efforts to other sectors. ¹⁸⁸ However, while the rate of return for these malaria control efforts is significant (approximately 28%), disease control budgets in private companies are not stable and are affected by fluctuations in revenue. ¹⁸⁷ Additionally, experts caution that financial support from private companies for malaria prevention and treatment activities may wane once malaria becomes an uncommon disease. ¹⁸⁹

Despite these successes, integrating private sector actors into local surveillance systems still has its challenges. The national HMIS which was established by the MOH in 1996, routinely receives data from public facilities and large private hospitals but largely excludes smaller clinics and health facilities, pharmacies, and shops.⁷³ The District Health Information System, which uses a passive surveillance system, also includes all private hospitals but excludes other types of private providers.^{45,190} Generally, private sector reporting in Zambia is poor and there is currently no legislation that requires private providers to report case data to the national government.⁷³

Conclusions and recommendations

In this report, we reviewed background literature and data on private sector treatment seeking, case management and engagement in surveillance. Additionally, we conducted key informant interviews of private healthcare experts and case studies of representative country experiences in Africa and Asia. Data on private sector surveillance and case management for malaria are limited, especially for the informal sector. While several countries have piloted strategies to engage the private sector, including the informal sector, systematic evaluations of these activities have only rarely been conducted, which makes it difficult to provide general evidence-based recommendations. As a result the available and recommended strategies are highly dependent on country context and a mix of activities is likely required in most settings. Engagement of the private sector is essential to malaria elimination, but the opportunities for and means of including the private sector in national elimination strategies will vary by setting. Despite these contextual nuances, there are some general lessons that can be applied based upon the background literature, case studies and key informant interviews we present in this report. These include the following:

- 1. Research how to effectively engage the private sector in each setting. Private sector provision of healthcare is a reality everywhere and methods of engagement need to be better understood. All eliminating countries should at a minimum conduct a landscaping effort to understand the breadth and quality of private sector diagnosis, treatment and reporting and identify gaps and challenges in their country. Landscaping exercises can be localized to malaria endemic and/or highly vulnerable and receptive areas. This effort should lead to a prioritization of which specific provider groups to work with as it may not be feasible to engage all groups. For example, some drug vendors working outside the law will always present challenges. The landscaping effort should also lead to a collaborative multistakeholder discussion of appropriate engagement strategies. In addition, small research studies or experiments will be useful to understand how best to incentivize private providers to report cases.
- 2. For countries approaching malaria elimination, make malaria a notifiable disease. Making malaria a notifiable disease will ensure, at a minimum, a framework for mandatory reporting by all providers who diagnose and treat malaria. Additionally, as countries approach malaria elimination, programs should increase restrictions on providers that are legally permitted to provide malaria diagnosis and treatment.
- 3. Provide simple and inexpensive reporting and referral systems for the private sector. Reporting and referral systems may include SMS reporting, web-based platforms or other convenient and easy to use systems. Training on how to use the reporting referral systems and how to ensure quality data collection is an important part of this recommendation. It will not be possible to include all private providers in the reporting and referral system, therefore knowing the private providers that are most important in each country and district will help prioritize this process.
- 4. Where feasible, facilitate linkages and routine interaction between the national malaria program, public providers and private providers. Linkages can be established through PPM systems, referral

systems, direct contracting or regular shared trainings. At a minimum, regular meetings at provincial or district levels will help to build relationships and trust and will enable private providers to see themselves as valuable partners who are an essential piece of the elimination process. Ideally, human and financial resources should be dedicated to support these relationships. It will not be possible to include all private providers in these interactions, but the landscaping of the private sector that we prioritized will help identify the key private provider groups in each setting. One initial manner to engage for-profit providers in malaria surveillance may be to track diagnosis and treatment flows through a limited sample of sentinel providers rather than on a national scale.

- 5. Determine appropriate and effective incentives and disincentives to private providers. Incentives, while not necessarily financial, will have to somehow address a financial need if they are to be sustainable. Social franchising and social marketing are potentially effective incentivization schemes to align the goals of population health with the interests of private providers. Punitive incentives or disincentives such as refusing renewal of registration or licensure if providers have not consistently reported or restricting access to subsidized commodities or government support to providers who have consistently reported, may be an alternative approach.
- 6. Invest in schemes to provide opportunities for accreditation of informal private providers. Providers that are able to reach agreed standards should be allowed to operate legally and should be regulated to those standards, including the provision of surveillance information. Those that are unable to reach these standards need to be shut down. Standards for informal providers need to be realistic enough to be achieved and vested interests of larger pharmacies carefully considered. While an ambitious goal in many settings, the formalization of these institutional relationships is a key step for fully integrating public and private sector healthcare delivery under a reformed regulatory framework effectively managed by governments.
- 7. **Ensure frequent trainings of private providers**. National trainings will provide private providers with updates to regulations and guidelines and will allow private providers an opportunity to discuss the challenges they face. Trainings should build up to accreditation and then managed through quality assurance processes to ensure standards are met and maintained.
- 8. **Utilize a strong intermediary presence such as a large NGO.** In many settings, NGOs can help manage the public and private relationships with funding, technical expertise and other resources and in some settings may be an ideal direct contractor to implement services.
- 9. Map out areas where the private sector is the predominant source of care for high-risk groups and provide direct support in these areas. There is a need to identify sources of healthcare sought by high-risk groups. Mapping out and linking with these healthcare providers could help the national programs to implement improved prevention and elimination strategies to populations that are missed by the public sector.

Numerous opportunities exist to address private sector engagement in malaria diagnosis, treatment, and reporting, but strategies need to be tailored to each country's unique political, economic and epidemiologic context. Knowledge sharing between countries and collaborations that include private sector healthcare providers is essential to building consensus on effective approaches. As demonstrated in this report, there is substantial awareness that private providers in many settings are already doing much of this work effectively, but improved efforts to include them in formal national processes are crucial to achieving and maintaining malaria elimination.

Annex 1. Interview guide for key informant interviews

Thank you for agreeing to discuss the role of the private sector in malaria surveillance with us. We are currently working on a background paper about this topic for the Bill & Melinda Gates Foundation. (Our team has previously published four background papers on other topics related to malaria elimination, which you can access through this link.) We're eager to hear about your knowledge of and experience in this pertinent issue. Below is a list of the questions we plan to ask you. If you know of any published or unpublished papers, manuscripts, or reports that could help us answer these questions, we would appreciate it if you can share those with us.

- 1. What exactly does "private sector" mean when we're talking about malaria surveillance? What types of private sector entities have been involved or should be involved in malaria surveillance?
- 2. Thinking about the private sector entities you just mentioned, ideally, how do you think they should be involved in malaria surveillance?
- 3. How does this "ideal involvement" compare to how things currently function?
- 4. What are some of the key challenges for malaria programs when engaging the private sector for malaria surveillance? Where possible, please comment on specific countries that have attempted to engage the private sector. What are some of the key challenges they have experienced? How were these addressed?
- 5. What countries or surveillance systems have successfully engaged the private sector? Can you tell us about the ones that have been most successful?
- 6. What types of information should programs seek to gather to better engage the private sector? What do you think are the key steps to improving involvement of the private sector in malaria surveillance?
- 7. What ongoing research, programs, or initiatives exist to engage the private sector in malaria surveillance that you think is particularly promising?
- 8. If you had the opportunity to design either research or a pilot project to investigate a private sector engagement strategy for malaria elimination, what would you do?
- 9. Thinking about diseases outside of malaria, are there any examples of how the private sector has been successfully engaged that could be transferred to the malaria sphere?
- 10. In addition to anyone you have already mentioned, is there anyone we should speak to about the private sector's involvement in malaria surveillance? These people could be working with malaria programs in country, conducting research, or involved in policy or advocacy about the issue.
- 11. In addition to anything you have already mentioned, what articles, documents, or other resources about private sector involvement with malaria surveillance should we review?
- 12. Is there anything else you would like to share with us about the private sector's involvement in malaria surveillance? Are there important questions we missed or failed to ask?

Annex 2. Private sector size, utilization and regulation in malaria eliminating countries*

		the Private and		Private Secto	r Utilization		Private Sector Regulation			
	Public S						-			
	Number or proportion of formal private	Number or proportion of formal public	Among children under 5 years	Among children under 5 years who sought	Among children under 5 years who sought	Proportion or number of malaria	Government agency regulating	Regulations for malaria surveillance in	Government requirements for malaria	
Country	providers or health facilities	providers or health facilities	who sought treatment for fever, the proportion of individuals who received care from a	treatment for fever, the proportion of individuals in the lowest wealth quintile who received care	treatment for fever, the proportion of individuals in the highest wealth quintile who received care	cases diagnosed by private providers or in private facilities‡	private providers	private sector (Yes or No)	reporting	
			private provider or health facility	from a private provider or health facility	from a private provider or health facility					
Algeria	20% of physicians ¹⁹¹	No data	No data	No data	No data	No data	Ministry of Health and Population	Yes	Case reporting mandatory ¹²⁵	
Argentina	60% of hospitals (2000) ¹⁹²	30% of hospitals in (2000) ¹⁹²	No data	No data	No data	No data	Ministerio de Salud	Yes	Case reporting mandatory ¹²⁵	
Azerbaijan	No data	1450 healthcare facilities (2010) ¹⁹³	4.36 (95% CI 1.74 - 10.50) ¹⁹⁴	No observations ¹⁹⁴	No observations ¹⁹⁴	No data	Ministry of Healthcare	Yes	Case reporting mandatory (since 1930) ¹²⁵	
Belize	4 hospitals and 69 outpatient centers and 25% of health professionals (2007) ¹⁹⁵	7 hospitals and 44 outpatient centers and 75% of health professionals (2007) ¹⁹⁵	No data	No data	No data	No data	Ministry of Health	Yes	No data	
Bhutan	Almost zero ¹⁹⁶	Majority ¹⁹⁶	No data	No data	No data	No data	Medical and Health Council	Yes	Case reporting mandatory (since 2012) ¹²⁵	
Botswana	650 general practitioners (2013) ¹⁹⁷ and 6	683 general practitioners (2013) ¹⁹⁷ and 34	No data	No data	No data	No data	Botswana Health Professions	Yes	No data	

	Relative Size of Public S			Private Secto	r Utilization		Private Sector Regulation			
Country	Number or proportion of formal private providers or health facilities	Number or proportion of formal public providers or health facilities	Among children under 5 years who sought treatment for fever, the proportion of individuals who received care from a private provider or health facility	Among children under 5 years who sought treatment for fever, the proportion of individuals in the lowest wealth quintile who received care from a private provider or health facility	Among children under 5 years who sought treatment for fever, the proportion of individuals in the highest wealth quintile who received care from a private provider or health facility	Proportion or number of malaria cases diagnosed by private providers or in private facilities‡	Government agency regulating private providers	Regulations for malaria surveillance in private sector (Yes or No)	Government requirements for malaria reporting	
	private hospitals and 167 medical clinics (2008) ¹⁹⁸	hospitals and 1,499 clinics and health posts (2008) ¹⁹⁸	,				Council			
Cape Verde	60 medical practices, 31 pharmacies, and 15 laboratories ¹⁹⁹	2 national reference hospitals, 3 regional hospitals 30 health centers, 34 health posts, 113 basic health units ¹⁹⁹	No data	No data	No data	No data	Ordem dos Medicos de Cabo Verde	Yes	Case reporting mandatory ¹²⁵	
China	8440 hospitals (2011) ²⁰⁰ and 133,132 clinics (2005) ²⁰¹	14,328 hospitals (2011) ²⁰² and 201,509 clinics, infirmaries, and health centers (2005) ²⁰¹	No data	No data	No data	80% ²⁰³	Ministry of Public Health	Yes	National web-based case reporting system ¹²⁵	
Costa Rica	38.4% of health professionals (2008) ²⁰⁴	61.6% of health professionals (2008) ²⁰⁴	No data	No data	No data	50% ²⁰⁵	Ministry of Health	Yes	Case reporting mandatory ¹²⁵	
Democratic People's Republic of Korea	No data	300,000 health workers ²⁰⁶	No data	No data	No data	No data	No data	Yes	Case reporting mandatory (since	

		the Private and Sectors†		Private Secto	r Utilization		Private Sector Regulation			
Country	Number or proportion of formal private providers or health facilities	Number or proportion of formal public providers or health facilities	Among children under 5 years who sought treatment for fever, the proportion of individuals who received care from a private provider or health facility	Among children under 5 years who sought treatment for fever, the proportion of individuals in the lowest wealth quintile who received care from a private provider or health facility	Among children under 5 years who sought treatment for fever, the proportion of individuals in the highest wealth quintile who received care from a private provider or health facility	Proportion or number of malaria cases diagnosed by private providers or in private facilities‡	Government agency regulating private providers	Regulations for malaria surveillance in private sector (Yes or No)	Government requirements for malaria reporting	
			,	,	,				1999) ¹²⁵	
Dominican Republic	8.30% (2007) ²⁰⁷	91.70% (2007) ²⁰⁷	23.65% (95% CI 19.74 - 28.07) ²⁰⁸	5.76 (95% CI 3.86 - 8.5) ²⁰⁸	31.36% (95% CI 20.56 - 44.64) ²⁰⁸	No data	Dominican Medical Board ²⁰⁷	No data	No data	
El Salvador	Exact number not known (2010) ²⁰⁹	619 health facilities (2010) ²⁰⁹	No data	No data	No data	No data	Ministerio de Salud	No ¹²⁵	N/A	
Iran	No data	No data	No data	No data	No data	No data	Ministry of Health and Medical Education	Yes	Case reporting mandatory (since 1949) ¹²⁵	
Kyrgyzstan	600 medical doctors (2007) ²¹⁰	~14,393 medical doctors (2007) ²¹⁰	No data	No data	No data	No data	Ministry of Health	Yes	Case reporting mandatory (since 2007) ¹²⁵	
Malaysia	10,382 physicians or 34% (2009) ²¹¹	20,154 physicians or 66% (2009) ²¹¹	No data	No data	No data	No data	Ministry of Health	Yes	Case reporting mandatory (since 1975) ¹²⁵	
México	42.6% health employees (2012)	57.4% health employees (2012)	No data	No data	No data	No data	Secretaria de Salud	Yes	Case reporting mandatory ¹²⁵	

	Relative Size of Public S			Private Secto	r Utilization		Priv	Private Sector Regulation			
Country	Number or proportion of formal private providers or health facilities	Number or proportion of formal public providers or health facilities	Among children under 5 years who sought treatment for fever, the proportion of individuals who received care from a private provider or health facility	Among children under 5 years who sought treatment for fever, the proportion of individuals in the lowest wealth quintile who received care from a private provider or health facility	Among children under 5 years who sought treatment for fever, the proportion of individuals in the highest wealth quintile who received care from a private provider or health facility	Proportion or number of malaria cases diagnosed by private providers or in private facilities‡	Government agency regulating private providers	Regulations for malaria surveillance in private sector (Yes or No)	Government requirements for malaria reporting		
Namibia	0.20 per 10,000 population or 53% of all healthcare workers (2007; 72% of doctors, 46% of RNs, 89% of pharmacists, 53% of pharmacist assistants, and 70% of social workers) ²¹²	0.88 per 10,000 population or 47% of all healthcare workers (2007; 28% of doctors, 54% of RNs, 11% of pharmacists, 47% of pharmacist assistants, and 30% of social workers) ²¹²	No data	No data	No data	No data	Ministry of Health and Social Services, Health Professions Council of Namibia	Yes ²¹³	N/A		
Nicaragua	N/A	2,530 health facilities ¹⁹³	2.89% (95% CI 1.96 - 4.26) ²¹⁴	No observations ²¹⁴	84.16% (95% CI 67.17 - 93.24) ²¹⁴	No data	Ministerio de Salud	No data	No data		
Panamá	No data	No data	No data	No data	No data	No data	Ministerio de Salud	No data	No data		
Paraguay	1126 health facilities (2007) ²¹⁵	984 health facilities (2007) ²¹⁵	No data	No data	No data	No data	Ministerio de Salud Publica y Bienestar Social	No ¹²⁵	N/A		
Philippines	70% of all health professionals (2011) ²¹⁶	30% of all health professionals (2011) ²¹⁶	27.66% (95% CI 24.30 - 31.30) ²¹⁷	11.47% (95% CI 7.76 - 16.64) ²¹⁷	27.56% (95% CI 21.43 - 34.67) ²¹⁷	No data	Philippine Regulatory Commission, Department	Yes	Case reporting through national		

	Relative Size of Public S			Private Secto	r Utilization		Private Sector Regulation			
Country	Number or proportion of formal private providers or health facilities	Number or proportion of formal public providers or health facilities	Among children under 5 years who sought treatment for fever, the proportion of individuals who received care from a private provider or health facility	Among children under 5 years who sought treatment for fever, the proportion of individuals in the lowest wealth quintile who received care from a private provider or health facility	Among children under 5 years who sought treatment for fever, the proportion of individuals in the highest wealth quintile who received care from a private provider or health facility	Proportion or number of malaria cases diagnosed by private providers or in private facilities‡	Government agency regulating private providers	Regulations for malaria surveillance in private sector (Yes or No)	Government requirements for malaria reporting	
				,	, ,		of Health		health information system ²¹⁸	
Republic of Korea	90% of all medical institutions (2006) ²¹⁹	10% of all medical institutions (2006) ²¹⁹	No data	No data	No data	No data	Ministry of Health and Welfare	Yes	Case reporting mandatory (since 1963); ¹²⁵ web-based surveillance system ²²⁰	
São Tomé and Príncipe	Almost none ²²¹	Majority ²²¹	22.98% (95% CI 16.00 - 31.83) ²²²	16.66% (95% CI 7.82 - 32.02) ²²²	19.87% (95% CI 9.16 - 37.89) ²²²	No data	Ministério da Saúde	No data	No data	
Saudi Arabia	7.59 physicians, 9.72 nurses, 0.34 pharmacists, and 3.48 allied health professionals per 10,000 population (2012) ²²³	2.87 physicians, 5.59 nurses, 0.05 pharmacist, and 3.46 allied health professionals per 10,000 population (2012) ²²³	66% of outpatient visits ²²³	No data	No data	No data	Ministry of Health	Yes	Case reporting mandatory (since 1990) ¹²⁵	

		the Private and Sectors†		Private Secto	r Utilization		Private Sector Regulation			
Country	Number or proportion of formal private providers or health facilities	Number or proportion of formal public providers or health facilities	Among children under 5 years who sought treatment for fever, the proportion of individuals who received care from a private provider or health facility	Among children under 5 years who sought treatment for fever, the proportion of individuals in the lowest wealth quintile who received care from a private provider or health facility	Among children under 5 years who sought treatment for fever, the proportion of individuals in the highest wealth quintile who received care from a private provider or health facility	Proportion or number of malaria cases diagnosed by private providers or in private facilities‡	Government agency regulating private providers	Regulations for malaria surveillance in private sector (Yes or No)	Government requirements for malaria reporting	
Solomon Islands	4 private hospitals (2012) ²²⁴	8 public hospitals, plus 187 nurse aid posts, 102 rural health clinics, and 38 area health centers (2012) ²²⁴	No data	No data	No data	No data	The Ministry of Health and Medical Services	No ²²⁵	N/A	
South Africa	6,702 physicians or 60% (2002) ²²⁶ ; 216 private hospitals (2010) ²²⁷	4,468 physicians or 40% (2002) ²²⁶ ; 393 hospitals (2012) ²²⁷	No data	No data	No data	No data	Department of Health	Yes	Weekly reports submitted to district offices ^{228,229}	
Sri Lanka	125 hospitals or 17% (2011) ²³⁰	592 hospitals or 83% (2011) ²³⁰	No data	No data	No data	19% ²³¹	Ministry of Health and Private Health Services Regulatory Council	Yes	Case reporting mandatory (since 2008) ¹²⁵ ; toll-free line ²³²	
Tajikistan	14 hospitals and a number of pharmacies, dental care centers, and small diagnostic	426 hospitals (2007) ²³³	1.27% (95% CI 0.315 - 5.00) ²³⁴	No observations ²³⁴	No observations ²³⁴	No data	Ministry of Health ²³³	Yes	Case reporting mandatory (since 2000) ¹²⁵	

	Relative Size of Public S			Private Secto	r Utilization	Private Sector Regulation			
Country	Number or proportion of formal private providers or health facilities	Number or proportion of formal public providers or health facilities	Among children under 5 years who sought treatment for fever, the proportion of individuals who received care from a private provider or health facility	Among children under 5 years who sought treatment for fever, the proportion of individuals in the lowest wealth quintile who received care from a private provider or health facility	Among children under 5 years who sought treatment for fever, the proportion of individuals in the highest wealth quintile who received care from a private provider or health facility	Proportion or number of malaria cases diagnosed by private providers or in private facilities‡	Government agency regulating private providers	Regulations for malaria surveillance in private sector (Yes or No)	Government requirements for malaria reporting
	facilities (2010) ²³³								
Thailand	17% of doctors, 7.2 % of dentists, 14.7% of pharmacists, and 10.7% of nurses (2009) ²³⁵	53.5% of doctors, 64.8% of dentists, 73.4% of pharmacists, and 73.4% of nurses (2009) ²³⁵	No data	No data	No data	0% (antimalari als banned in private sector) ²³⁶	Ministry of Public Health and professional councils ²³⁷	No ²³⁸	N/A
Turkey	19.5% of physicians, 85.0% of nurses, 60.6% of dentists, and 34.0% of all hospitals (2010) ²³⁹	80.5% of physicians, 15.0% of nurses, 39.4% of dentists and 66.0% of hospitals in (2010) ²³⁹	No data	No data	No data	No data	Ministry of Health ²⁴⁰	Yes	Case reporting mandatory (since 1930) ^{125,240}
Uzbekistan	59 private hospitals and 3,000 physicians (1998) ²⁴¹	1175 hospitals (1998) ²⁴¹	No data	No data	No data	No data	Ministry of Health ²⁴²	Yes	Case reporting mandatory (since 1925) ¹²⁵
Vanuatu	1 international	231 aid posts, 89	No data	No data	No data	No data	Ministry of	No ²⁴⁴	N/A

References

- Hanson K, Berman P. Private health care provision in developing countries: a preliminary analysis of levels and composition. *Health Policy Plan* 1998; **13**: 195–211.
- Berman P, Rose L. The role of private providers in maternal and child health and family planning services in developing countries. *Health Policy Plan* 1996; **11**: 142–55.
- Bustreo F, Harding A, Axelsson H. Can developing countries achieve adequate improvements in child health outcomes without engaging the private sector? *Bull World Health Organ* 2003; **81**: 886–95.
- 4 Rutebemberwa E, Pariyo G, Peterson S, Tomson G, Kallander K. Utilization of public or private health care providers by febrile children after user fee removal in Uganda. *Malar J* 2009; **8**: 45.
- 5 Chaturvedi HK, Mahanta J, Pandey A. Treatment-seeking for febrile illness in north-east India: an epidemiological study in the malaria endemic zone. *Malar J* 2009; **8**: 301.
- Awor P, Wamani H, Bwire G, Jagoe G, Peterson S. Private sector drug shops in integrated community case management of malaria, pneumonia, and diarrhea in children in Uganda. *Am J Trop Med Hyg* 2012; **87**: 92–6.
- 7 Shaikh BT, Hatcher J. Health seeking behaviour and health service utilization in Pakistan: challenging the policy makers. *J Public Health* 2005; **27**: 49–54.
- 8 Nonaka D, Vongseththa K, Kobayashi J, *et al.* Public and private sector treatment of malaria in Lao PDR. *Acta Trop* 2009; **112**: 283–7.
- 9 Waters H. Working with the private sector for child health. Health Policy Plan 2003; 18: 127–37.
- 10 Brugha R, Zwi A. Improving the quality of private sector delivery of public health services: challenges and strategies. *Health Policy Plan* 1998; **13**: 107–20.
- 11 Zwi AB, Brugha R, Smith E. Private health care in developing countries. BMJ 2001; 323: 463–4.
- 12 Kamat VR. Private practitioners and their role in the resurgence of malaria in Mumbai (Bombay) and Navi Mumbai (New Bombay), India: serving the affected or aiding an epidemic? *Soc Sci Med* 2001; **52**: 885–909.
- 13 Bennett S. Promoting the private sector: a review of developing country trends. *Health Policy Plan* 1992; **7**: 97–110.
- 14 Basu S, Andrews J, Kishore S, Panjabi R, Stuckler D. Comparative performance of private and public healthcare systems in low- and middle-income countries: a systematic review. *PLoS Med* 2012; **9**: e1001244.
- 15 Albertini A, Djalle D, Faye B, et al. Preliminary enquiry into the availability, price and quality of malaria rapid diagnostic tests in the private health sector of six malaria-endemic countries: Malaria RDTs in the private health sector. *Trop Med Int Health* 2012; **17**: 147–52.
- 16 Sudhinaraset M, Ingram M, Lofthouse HK, Montagu D. What is the role of informal healthcare providers in developing countries? A systematic review. *PLoS ONE* 2013; **8**: e54978.

- 17 Saksena P, Xu K, Elovainio R, Perrot J. Health services utilization and out-of-pocket expenditure in public and private facilities in low-income countries. Geneva, Switzerland: World Health Organization, 2010.
- 18 ACTwatch. ACTwatch baseline and endline household survey results 2009 2012: Benin, Democratic Republic of the Congo, Madagascar, Nigeria, Uganda, Zambia. 2012. http://www.actwatch.info/sites/default/files/content/publications/attachments/ACTwatch%2520HH%2520 Report%2520Multicountry%2520Baseline%2520and%2520Endline.pdf (accessed Dec 8, 2014).
- 19 ACTwatch, PACE/Uganda. Household survey, Uganda, 2012 survey report. 2013. http://www.actwatch.info/sites/default/files/content/publications/attachments/ACTwatch HH Report Uganda 2012.pdf (accessed Dec 11, 2013).
- 20 ACTwatch, SFH/Nigeria. Household survey, Nigeria, 2012 survey report. 2012. http://www.actwatch.info/sites/default/files/content/publications/attachments/ACTwatch HH Report Nigeria 2012.pdf (accessed Dec 11, 2014).
- 21 ACTwatch, PSI/Madagascar. Household survey, Madagascar, 2012 survey report. 2013. http://www.actwatch.info/sites/default/files/content/publications/attachments/ACTwatch HH Report Madagascar 2012.pdf (accessed Dec 11, 2014).
- 22 ACTwatch, ABMS/Benin. Household survey, Benin, 2011 survey report. 2013. http://www.actwatch.info/sites/default/files/content/publications/attachments/ACTwatch HH Report Benin 2011.pdf (accessed Dec 11, 2014).
- 23 ACTwatch, Society for Family Health Zambia. Household survey, Zambia, 2011 survey report. 2011. http://www.actwatch.info/sites/default/files/content/publications/attachments/ACTwatch%20HH%20Report%20Zambia%202011.pdf (accessed Oct 14, 2014).
- 24 ACTwatch. ACTwatch study reference document: Nigeria outlet survey 2013. 2014; published online Dec. http://www.actwatch.info/sites/default/files/content/outlet-reports/ACTwatch Nigeria 2013 OS Reference Document Dec2014.pdf (accessed Dec 11, 2014).
- 25 Ministry of Health and Social Welfare. Human resources for health strategic plan 2012-2017. 2012; published online Oct. www.gov.sz/images/stories/Health/human resources for health strategic plan.doc (accessed Nov 5, 2014).
- 26 Ministry of Health. Swaziland nursing council. Gov. Kingd. Swazil. 2014. http://www.gov.sz/index.php?option=com_content&view=article&catid=73%3Ahealth&id=748%3Aswazilan d-nursing-council&Itemid=286 (accessed Nov 18, 2014).
- 27 Cohen JM, Dlamini S, Novotny JM, Kandula D, Kunene S, Tatem AJ. Rapid case-based mapping of seasonal malaria transmission risk for strategic elimination planning in Swaziland. *Malar J* 2013; **12**: 61.
- 28 Tuan T, Dung VTM, Neu I, Dibley MJ. Comparative quality of private and public health services in rural Vietnam. *Health Policy Plan* 2005; **20**: 319–27.
- 29 Montagu D, Bloom A. The private sector and health services delivery in the EAP region: background report to UNICEF on the role and experiences of the private sector in provision of child health services. 2010.

- http://www.unicef.org/eapro/3_Market_decentralization_and_Health_Services_delivery.pdf (accessed Nov 17, 2014).
- 30 National Institute of Malariology, Parasitology and Entomology. National monitoring and evaluation plan for malaria control & elimination in Viet Nam for the period 2011-2020 (draft). 2011; published online March.
- 31 Asia Pacific Malaria Elimination Network, Malaria Elimination Initiative. Strategy & intervention matrix: Vietnam. 2014; published online March. http://apmen.org/storage/country-briefings/APMEN Matrix Vietnam 2013.pdf (accessed Nov 17, 2014).
- 32 World Health Organization, Ministry of Health Cambodia. Health service delivery profile Cambodia. 2012. http://www.wpro.who.int/health_services/service_delivery_profile_cambodia.pdf (accessed Nov 17, 2014).
- 33 National Institute of Statistics, Directorate General for Health, Measure DHS ICF Macro. Cambodia demographic and health survey 2010. 2011. http://dhsprogram.com/pubs/pdf/FR249/FR249.pdf (accessed Nov 17, 2014).
- 34 Littrell M, Gatakaa H, Phok S, *et al.* Case management of malaria fever in Cambodia: results from national anti-malarial outlet and household surveys. *Malar J* 2011; **10**: 328.
- 35 Veasnakiry L, Sovanratnak S. Cambodia health information system: review and assessment. 2007; published online Jan. http://www.who.int/healthmetrics/library/countries/HMN KHM Assess Final 2007 01 en.pdf.
- 36 Instituto Nacional de Estatística, MEASURE DHS/ICF International. Moçambique inquérito demográfi co e de saúde 2011. 2013; published online March. http://dhsprogram.com/pubs/pdf/FR266/FR266.pdf (accessed Nov 17, 2014).
- 37 Mabunda S, Mathe G, Streat E, Nery, Susana, Kilian A. National malaria indicator survey, Mozambique (MIS 2007). 2009; published online June. http://www.malariasurveys.org/documents/MIS Malaria Survey 2007.pdf (accessed Nov 5, 2014).
- 38 Mozambique National Malaria Control Programme. Mozambique malaria programme performance review: scaling up for universal access to malaria control interventions. 2010; published online Dec. http://www.rollbackmalaria.org/countryaction/aideMemoire/Mozambique-The-malaria-program-performance-review-2010.pdf (accessed Nov 5, 2014).
- 39 Jani JV, Jani IV, Araújo C, Sahay S, Barreto J, Bjune G. Assessment of routine surveillance data as a tool to investigate measles outbreaks in Mozambique. *BMC Infect Dis* 2006; **6**: 29.
- 40 Ministry of Health. Health statistics: health in Myanmar 2013. 2013. http://www.moh.gov.mm/file/HEALTH STATISTICS.pdf (accessed Nov 17, 2014).
- 41 PSI Myanmar. Household survey: baseline. The Republic of the Union of Myanmar 2012 AMTR survey report. 2013; published online Nov 20. http://www.actwatch.info/sites/default/files/content/publications/attachments/Myanmar Baseline Household Survey Report.pdf (accessed Oct 15, 2014).

- World Health Organization. Myanmar external evaluation of the national malaria control programme 30 July-9 August 2012. 2012. http://apps.who.int/iris/bitstream/10665/94362/1/2012-10SEA CDS Myanmar Evaluation%20of%20National%20Malaria%20Control%20Prog.2012.pdf.
- 43 President's Malaria Initiative. President's Malaria Initiative Zambia: malaria operational plan FY 2014. 2014. http://www.pmi.gov/docs/default-source/default-document-library/malaria-operational-plans/fy14/zambia_mop_fy14.pdf?sfvrsn=8 (accessed Oct 15, 2014).
- 44 Central Statistical Office, Ministry of Health, Tropical Diseases Research Centre, University of Zambia, Macro International Inc. Zambia demographic and health survey 2007. 2009. http://dhsprogram.com/pubs/pdf/FR211/FR211[revised-05-12-2009].pdf.
- 45 Mukonka VM, Chanda E, Haque U, et al. High burden of malaria following scale-up of control interventions in Nchelenge District, Luapula Province, Zambia. *Malar J* 2014; **13**: 153.
- 46 Palmer N. The use of private-sector contracts for primary health care: theory, evidence and lessons for low-income and middle-income countries. *Bull World Health Organ* 2000; **78**: 821–9.
- 47 Marek T, Diallo I, Ndiaye B, Rakotosalama J. Successful contracting of prevention services: fighting malnutrition in Senegal and Madagascar. *Health Policy Plan* 1999; **14**: 382–9.
- 48 Schwartz JB, Bhushan I. Cambodia: using contracting to reduce inequity in primary health care delivery. 2004. https://openknowledge.worldbank.org/bitstream/handle/10986/13685/304740RPP3CAMUsingContracting. pdf (accessed Dec 30, 2014).
- 49 Loevinsohn B, Harding A. Buying results? Contracting for health service delivery in developing countries. *The Lancet* 2005; **366**: 676–81.
- 50 South Asia Human Development Unit. The Bangladesh integrated nutrition project: effectiveness and lessons. 2005. http://siteresources.worldbank.org/NUTRITION/Resources/BNGBINP8.pdf (accessed Dec 30, 2014).
- 51 Davis B, Ladner J, Sams K, Tekinturhan E, de Korte D, Saba J. Artemisinin-based combination therapy availability and use in the private sector of five AMFm phase 1 countries. *Malar J* 2013; **12**: 135.
- 52 Yeung S, Patouillard E, Allen H, Socheat D. Socially-marketed rapid diagnostic tests and ACT in the private sector: ten years of experience in Cambodia. *Malar J* 2011; **10**: 243.
- 53 Mushi AK. Targeted subsidy for malaria control with treated nets using a discount voucher system in Tanzania. *Health Policy Plan* 2003; **18**: 163–71.
- Nathan R, Masanja H, Mshinda H, et al. Mosquito nets and the poor: can social marketing redress inequities in access? *Trop Med Int Health* 2004; **9**: 1121–6.
- 55 Viswanathan R, Schatzkin E, Sprockett A. Clinical social franchising compendium: an annual survey of programs: findings from 2013. 2014. http://sf4health.org/sites/sf4health.org/files/wysiwyg/Social-Franchising-Compendium-2014_0.pdf.

- 56 O'Connell K, Hom M, Aung T, Theuss M, Huntington D. Using and Joining a Franchised Private Sector Provider Network in Myanmar. *PLoS ONE* 2011; **6**: e28364.
- 57 Huntington D, Mundy G, Hom NM, Li Q, Aung T. Physicians in private practice: reasons for being a social franchise member. *Health Res Policy Syst* 2012; **10**: 25.
- 58 Birungi H, Mugisha F, Nsabagasani X, Okuonzi S, Jeppsson A. The policy on public-private mix in the Ugandan health sector: catching up with reality. *Health Policy Plan* 2001; **16**: 80–7.
- 59 Kumaranayake L, Lake S, Mujinja P, Hongoro C, Mpembeni R. How do countries regulate the health sector? Evidence from Tanzania and Zimbabwe. *Health Policy Plan* 2000; **15**: 357–67.
- 60 Goodman C, Kachur SP, Abdulla S, Bloland P, Mills A. Drug shop regulation and malaria treatment in Tanzania why do shops break the rules, and does it matter? *Health Policy Plan* 2007; **22**: 393–403.
- 61 Mbacham WF, Mangham-Jefferies L, Cundill B, et al. Basic or enhanced clinician training to improve adherence to malaria treatment guidelines: a cluster-randomised trial in two areas of Cameroon. Lancet Glob Health 2014; 2: e346–58.
- 62 Nguyen DTK, Leung KK, McIntyre L, Ghali WA, Sauve R. Does Integrated Management of Childhood Illness (IMCI) training improve the skills of health workers? A systematic review and meta-analysis. *PLoS ONE* 2013; **8**: e66030.
- 63 Bin Ghouth AS. Availability and prescription practice of anti-malaria drugs in the private health sector in Yemen. *J Infect Dev Ctries* 2013; **7**. DOI:10.3855/jidc.2528.
- 64 Case Management Workgroup. Diagnostic testing in the retail private sector: lessons learned. 2013; published online Sept 16.
- 65 Shah NM, Brieger WR, Peters DH. Can interventions improve health services from informal private providers in low and middle-income countries? A comprehensive review of the literature. *Health Policy Plan* 2011; **26**: 275–87.
- 66 Murray J, Mosazghi A, Kifleyesus B, Orobaton N. Rural drug vendor in Eritrea: a study of practices and training needs. 1998. http://pdf.usaid.gov/pdf_docs/Pnacd520.pdf (accessed Dec 31, 2014).
- 67 Nsubuga P, White ME, Thacker SB, et al. Public health surveillance: a tool for targeting and monitoring interventions. In: Jamison DT, Breman JG, Measham AR, et al., eds. Disease control priorities in developing countries, 2nd edn. Washington, DC: World Bank, 2006: 997–1018.
- 68 Friede A. Public–private partnerships in infectious disease surveillance. In: M'ikanatha NM, Lynfield R, Beneden CAV, Valk H de, eds. Infectious Disease Surveillance. John Wiley & Sons Ltd, 2013: 647–56.
- 69 Brabazon ED, Sheridan A, Finnegan P, Carton MW, Bedford D. Under-reporting of notifiable infectious disease hospitalizations: significant improvements in the Irish context. *Epidemiol Infect* 2014; : 1–9.
- 70 Ohrt C, Roberts K, Wegbreit J, Lee B. Background paper: surveillance systems to facilitate malaria elimination. 2014; published online Jan.

- http://globalhealthsciences.ucsf.edu/sites/default/files/content/ghg/mei-surveillance-systems-to-facilitate.pdf.
- 71 Gautham M, Subharwal M, Gupta S, Mishra N, Spicer N. IDEAS private sector study of MNCH data sharing. 2014; published online Sept 3. http://researchonline.lshtm.ac.uk/1931459/.
- 72 Gautham M, Spicer N, Srivastava A, Bhattacharya S, Avan B, Schellenberg J. Where there's 'willingness' there's a way: barriers and facilitators to maternal, newborn and child health data sharing by the private health sector in Uttar Pradesh, India. 2014; published online Oct. http://ideas.lshtm.ac.uk/sites/ideas.lshtm.ac.uk/files/resource/files/PrivateSectorPoster_GlobalHealthSyst_MGautham.pdf.
- 73 Zambia Ministry of Health. Assessment of the health information system in Zambia. 2007; published online April. http://www.who.int/healthmetrics/library/countries/HMN_ZMB_Assess_Final_2007_04_en.pdf (accessed Oct 15, 2014).
- 74 Churches Health Association of Zambia. Annual report 2012. 2012. www.chaz.org.zm/?q=download/file/fid/68 (accessed Dec 5, 2014).
- 75 Connor C, Averbug D, Miralles M. Angola health system assessment 2010. 2010; published online July. www.healthsystems2020.org/files/2616_file_Angola_HSA_Report_Final_7_9_2010.pdf.
- 76 Luoma M, Doherty J, Muchiri S, et al. Kenya health system assessment 2010. 2010. http://pdf.usaid.gov/pdf_docs/Pnadx715.pdf (accessed Oct 23, 2014).
- 77 Statistics South Africa. Assessment of the health information system in South Africa. 2009; published online April. http://www.who.int/healthmetrics/library/countries/HMN ZAF Assess Draft 2009 04 en.pdf.
- 78 Musau S, Chee G, Patsika R, et al. Tanzania health system assessment 2010 report. 2011; published online July. www.healthsystems2020.org/files/85784_file_Tanzania_HSA_final_MCDV.pdf.
- 79 Ministry of Health, Health Systems 20/20, Makerere University School of Public Health. Uganda health system assessment 2011. 2012; published online April. http://health.go.ug/docs/hsa.pdf (accessed Dec 5, 2014).
- 80 Osika J, Altman D, Ekbladh L, *et al.* Zimbabwe health system assessment 2010. 2010; published online Nov. www.healthsystems2020.org/files/2812 file Zimbabwe Health System Assessment2010.pdf.
- WHO Department of Health Statistics and Information Systems, Resource Centre and Quality Assurance Department Uganda Ministry of Health, Uganda WHO Country Office. Assessment of health facility data quality. Data quality report card Uganda, 2010-2011. 2011; published online Dec. http://www.who.int/healthinfo/country_monitoring_evaluation/UG_DataQualityReport_final_20120123.pd f (accessed Dec 5, 2014).
- 82 Simba DO, Mwangu MA. Quality of a routine data collection system for health: case of Kinondoni district in the Dar es Salaam region, Tanzania. *South Afr J Inf Manag* 2005; **7**. http://reference.sabinet.co.za/sa_epublication_article/info_v7_n2_a4 (accessed Dec 5, 2014).

- 83 Weber IB, Matjila MJ, Harris BN. Evaluation of the notifiable disease surveillance system in Gauteng Province, South Africa. 2007. http://shsph.up.ac.za/papers/AFR21_Weber.pdf (accessed Dec 5, 2014).
- 84 Mwase T, Kariisa E, Doherty J, Hoohlo-Khotle N, Kiwanuka-Mukiibi P, Williamson T. Lesotho health systems assessment 2010. 2010; published online June. www.healthsystems2020.org/files/2833_file_Lesotho_HSA_2010.pdf.
- 85 Health Systems 20/20, Guyana Ministry of Health. Guyana health system assessment 2010. 2011; published online Oct. http://apps.who.int/medicinedocs/documents/s19790en/s19790en.pdf.
- 86 Atun R, Weil DE, Eang MT, Mwakyusa D. Health-system strengthening and tuberculosis control. *The Lancet* 2010; **375**: 2169–78.
- 87 Uplekar M, Figueroa-Muñoz J, Floyd K, et al. The stop TB strategy: building on and enhancing DOTS to meet the TB-related Millenium Development Goals. 2006. http://whqlibdoc.who.int/hq/2006/WHO_HTM_STB_2006.368_eng.pdf.
- 88 World Health Organization. Global tuberculosis report 2014. 2006. http://whqlibdoc.who.int/hq/2006/WHO_HTM_STB_2006.368_eng.pdf.
- 89 Doyle TJ, Glynn MK, Groseclose SL. Completeness of notifiable infectious disease reporting in the United States: an analytical literature review. *Am J Epidemiol* 2002; **155**: 866–74.
- 90 Centers for Disease Control and Prevention. Summary of notifiable diseases, United States, 1998. *MMWR* 1999; **47**: 1–94.
- 91 Vyas JM, Zieve D. Reportable diseases. Medline Plus. 2014; published online Oct 2. http://www.nlm.nih.gov/medlineplus/ency/article/001929.htm (accessed Oct 7, 2014).
- 92 Jajosky, Ruth, Rey A, Park M, Aranas A, Macdonald S, Ferland L. Findings from the Council of State and Territorial Epidemiologists' 2008 assessment of state reportable and nationally notifiable conditions in the United States and considerations for the future. *J Public Health Manag Pract* 2011; **17**: 255–64.
- 93 Roush S, Birkhead G, Koo D, Cobb A, Fleming D. Mandatory reporting of diseases and conditions by health care professionals and laboratories. *JAMA* 1999; **282**: 164–70.
- 94 Silk BJ, Berkelman RL. A review of strategies for enhancing the completeness of notifiable disease reporting. *J Public Health Manag Pract* 2005; **11**: 191–200.
- 95 Brabazon ED, O'Farrell A, Murray CA, Carton MW, Finnegan P. Under-reporting of notifiable infectious disease hospitalizations in a health board region in Ireland: room for improvement? *Epidemiol Infect* 2008; **136**. DOI:10.1017/S0950268807008230.
- 96 Kelly TA, O'Lorcain P, Moran J, et al. Underreporting of Viral Encephalitis and Viral Meningitis, Ireland, 2005–2008. *Emerg Infect Dis* 2013; **19**: 1428–36.
- 97 Sickbert-Bennett EE, Weber DJ, Poole C, MacDonald PDM, Maillard J-M. Completeness of Communicable Disease Reporting, North Carolina, USA, 1995–1997 and 2000–2006. *Emerg Infect Dis* 2011; **17**: 23–9.

- 98 Keramarou M, Evans MR. Completeness of infectious disease notification in the United Kingdom: A systematic review. *J Infect* 2012; **64**: 555–64.
- 99 Pillaye J, Clarke A. An evaluation of completeness of tuberculosis notification in the United Kingdom. *BMC Public Health* 2003; **3**: 31.
- 100 Jajosky RA, Groseclose SL. Evaluation of reporting timeliness of public health surveillance systems for infectious diseases. *BMC Public Health* 2004; **4**: 29.
- 101 Konowitz PM, Petrossian GA, Rose DN. The underreporting of disease and physicians' knowledge of reporting requirements. *Public Health Rep* 1984; **99**: 31.
- 102 Durrheim DN, Thomas J. General practice awareness of notifiable infectious diseases. *Public Health* 1994; **108**: 273–8.
- 103 Nader F, Askarian M. How do Iranian physicians report notifiable diseases? The first report from Iran. *Am J Infect Control* 2009; **37**: 500–4.
- 104 Al-Laham H, Bashour H. Reasons for underreporting of notifiable diseases by Syrian paediatricians. *Rev Santé Méditerranée Orient* 2001; **7**: 590–6.
- 105 Bawa SB, Olumide EAA, Umar US. The knowledge, attitude and practices of the reporting of notifiable diseases among health workers in Yobe State, Nigeria. *Afr J Med Med Sci* 2003; **32**: 49–53.
- 106 Ofili AN, Ugwu EN, Ziregbe A, Richards R, Salami S. Knowledge of disease notification among doctors in government hospitals in Benin City, Edo State, Nigeria. *Public Health* 2003; **117**: 214–7.
- 107 Abdool Karim SS, Dilraj A. Reasons for under-reporting of notifiable conditions. SAMJ 1996; 86: 834–6.
- 108 Tan H-F, Yeh C-Y, Chang H-W, Chang C-K, Tseng H-F. Private doctors' practices, knowledge, and attitude to reporting of communicable diseases: a national survey in Taiwan. *BMC Infect Dis* 2009; **9**: 11.
- 109 Dinis J. Reporting communicable diseases: the point of view of Portuguese family doctors. *Acta Médica Port* 2000; **13**: 33–8.
- 110 Ward M, Brandsema P, van Straten E, Bosman A. Electronic reporting improves timeliness and completeness of infectious disease notification, the Netherlands, 2003. *Eurosurveillance* 2005; **10**: 27–30.
- 111 Chiang CY, Enarson D, Yang SL, Suo J, Lin TP, others. The impact of national health insurance on the notification of tuberculosis in Taiwan. *Int J Tuberc Lung Dis* 2002; **6**: 974–9.
- 112 Lo H-Y, Yang S-L, Chou P, Chuang J-H, Chiang C-Y. Completeness and timeliness of tuberculosis notification in Taiwan. *BMC Public Health* 2011; **11**: 915.
- 113 Levine R, What Works Working Group. Case studies in global health: millions saved, Revised edition. Sadbury, MA: Jones and Bartlett Publishers, 2007 http://books.google.com/books?hl=en&lr=&id=fafpHV26iK8C&oi=fnd&pg=PR1&dq=%22pertinent+in+light+ of+the+United%22+%22rash%E2%80%94first+on+the+face,+then+on+the+hands,%22+%221798,+Edward+J

- enner+announced+success+in%22+%22development+of+a+vaccine+that+did+not+require%22+&ots=tlmOg caCaF&sig=_a2TmBlSjN-as7VxJsMhGnn7B2I (accessed Dec 9, 2014).
- 114 De Quadros CA, Nogueira AC, Olive J-M. Roles for public and private sectors in eradication programs. In: Dowdle WR, Hopkins DR, eds. The eradication of infectious diseases: report of the Dahlem Workshop on the Eradication of Infectious Diseases, Berlin, March 16-22, 1997. Chichester, N.Y.: John Wiley & Sons, 1998: 117–24.
- 115 Kirsch TD. The role of the private sector for the surveillance of poliomyelitis. 2010. http://pdf.usaid.gov/pdf_docs/PNABP018.pdf (accessed Dec 8, 2014).
- 116 Dutta M, Basu RN. Lessons from smallpox eradication campaign in Bihar State and in India. *Vaccine* 2011; **29**: 2005–7.
- 117 Aylward RB, Linkins J. Polio eradication: mobilizing and managing the human resources. *Bull World Health Organ* 2005; **83**: 268–73.
- 118 World Health Organization. Chapter four. Polio eradication: the final challenge. In: The world health report 2003 shaping the future. Geneva, Switzerland: World Health Organization, 2003: 59–69.
- 119 Kirsch TD, Harvey M. A role for the private sector in poliomyelitis surveillance. *World Health Forum* 1994; **15**: 240–3.
- 120 Centers for Disease Control and Prevention. Global disease elimination and eradication as public health strategies. *MMWR* 1999; **48**: 1–211.
- 121 Birmingham ME, Linkins RW, Hull BP, Hull HF. Poliomyelitis surveillance: the compass for eradication. *J Infect Dis* 1997; **175**: S146–50.
- 122 Kunene S, Phillips AA, Gosling RD, Kandula D, Novotny JM. A national policy for malaria elimination in Swaziland: a first for sub-Saharan Africa. *Malar J* 2011; **10**: 313.
- 123 The Roll Back Malaria Partnership, Adams H, Kunene S, et al. Focus on Swaziland. Geneva, Switzerland: Roll Back Malaria Partnership Secretariat, 2012.
- 124 National Malaria Control Programme, Clinton Health Access Initiative. An assessment of capacity, barriers, and incentives for engaging private health care providers in malaria elimination efforts in Swaziland. 2013; published online Dec.
- 125 Global Malaria Programme. World malaria report 2014. 2014. http://www.who.int/malaria/publications/world_malaria_report_2014/wmr-2014-annexes.pdf?ua=1 (accessed Dec 8, 2014).
- 126 Do M. Utilization of skilled birth attendants in public and private sectors in Vietnam. *J Biosoc Sci* 2009; **41**: 289.
- 127 Ngo AD, Hill PS. The use of reproductive healthcare at commune health stations in a changing health system in Vietnam. *BMC Health Serv Res* 2011; **11**: 237.

- 128 Ha NTH, Berman P, Larsen U. Household utilization and expenditure on private and public health services in Vietnam. *Health Policy Plan* 2002; **17**: 61–70.
- 129 Thuan NTB, Lofgren C, Lindholm L, Chuc NTK. Choice of healthcare provider following reform in Vietnam. BMC Health Serv Res 2008; 8: 162.
- 130 Anh Duc H, Sabin LL, Cuong LQ, Duc Thien D, Feeley R. Potential collaboration with the private sector for the provision of ambulatory care in the Mekong region, Vietnam. *Glob Health Action* 2012; **5**: 10126.
- 131 PSI/Vietnam Research and Metrics. Tuberculosis knowledge and care seeking behavior among people with tuberculosis symptoms: Vietnam report 2014. 2014.
- 132 Lönnroth K, Linh PD, Diwan VK, others. Utilization of private and public health-care providers for tuberculosis symptoms in Ho Chi Minh City, Vietnam. *Health Policy Plan* 2001; **16**: 47–54.
- 133 PSI/Vietnam. Tuberculosis (TB) health-seeking behavior: qualitative insights from Dong Thap and Dong Nai provinces of Vietnam. 2012; published online May.
- 134 Erhart A, Thang ND, Xa NX, et al. Accuracy of the health information system on malaria surveillance in Vietnam. *Trans R Soc Trop Med Hyg* 2007; **101**: 216–25.
- 135 Drake JK. Developing a total market plan for family planning in Vietnam. 2011.
- 136 PATH. Public-private mix for tuberculosis control: lessons learned from the USAID-supported project in Vietnam. 2013; published online Sept.
- 137 Quy HT, Lan NTN, Lönnroth K, Buu TN, Dieu TTN, Hai LT. Public-private mix for improved TB control in Ho Chi Minh City, Vietnam: an assessment of its impact on case detection. *Int J Tuberc Lung Dis* 2003; **7**: 464–71.
- 138 Quy HT, Lönnroth K, Lan NTN, Buu TN. Treatment results among tuberculosis patients treated by private lung specialists involved in a public-private mix project in Vietnam. *Int J Tuberc Lung Dis* 2003; **7**: 1139–46.
- 139 Montagu D. Large-scale malaria treatment in the private sector: a case study of the Cambodian experience. 2010.
- 140 Mellor S. Moving towards malaria elimination: developing innovative tools for malaria surveillance in Cambodia. Malaria Consotrium, 2013.
- 141 National Malaria Control Centre. The national strategic plan for elimination of malaria in the Kingdom of Cambodia 2011-2025. 2011. http://www.cnm.gov.kh/userfiles/file/N Strategy Plan/National Strtegyin English.pdf.
- 142 Moszynski P. Cambodia cracks down on illegal drug vendors in bid to counter antimalarial resistance. *BMJ* 2010; **340**: c2622.
- 143 Chuor CM. Benefits to national malaria programs from regional support: the Cambodia case. 2014. http://aplma.org/upload/resource/paper/Benefits to National Malaria Programs from Regional Support The Cambodia case.pdf (accessed Nov 14, 2014).

- 144 ACTwatch. Providing malaria market evidence through the ACTwatch project. 2013. http://www.actwatch.info/sites/default/files/content/publications/attachments/PSI Brochure PRESS v2.pdf (accessed Dec 19, 2014).
- 145 ACTwatch. Cambodia 2013 outlet survey results. 2013. http://www.actwatch.info/sites/default/files/content/publications/attachments/Cambodia_OS_2013_Brief. pdf.
- 146 Malaria Consortium. Private sector SMS referral system pilot. Cambodia, 2013 http://www.malariaconsortium.org/media-downloads/229/Private sector SMS referral system pilot (accessed Feb 13, 2014).
- 147 Brenden N, Jitthai N. Evaluation of the malaria control in Cambodia project: final report. 2012. http://pdf.usaid.gov/pdf_docs/PDACU493.pdf (accessed Nov 14, 2014).
- 148 PATH. Piloting a Malaria Public-Private Mix Model in Cambodia. http://www.path.org/publications/files/CP_cambodia_malaria_ppm.pdf (accessed Feb 13, 2014).
- 149 Mussa AH, Pfeiffer J, Gloyd SS, Sherr K. Vertical funding, non-governmental organizations, and health system strengthening: perspectives of public sector workers in Mozambique. *Hum Resour Health* 2013; **11**.
- 150 World Health Organization. Mozambique Health Profile. 2012 http://www.who.int/gho/countries/moz.pdf (accessed Oct 29, 2014).
- 151 The United States Global Health Initiative. Mozambique Strategy: 2011 2015. 2011 http://www.ghi.gov/whereWeWork/docs/MozambiqueStrategy.pdf (accessed Oct 28, 2014).
- 152 Cui L, Yan G, Sattabongkot J, *et al.* Malaria in the Greater Mekong Subregion: heterogeneity and complexity. *Acta Trop* 2012; **121**: 227–39.
- 153 Roll Back Malaria Partnership, Asia Pacific Leaders Malaria Alliance, GBC Health. Opportunities for corporate sector engagement in malaria control in the Asia-Pacific. 2014; published online Sept. http://www.rbm.who.int/globaladvocacy/pr2014-09-29.html (accessed Dec 8, 2014).
- 154 Risso-Gill I, McKee M, Coker R, Piot P, Legido-Quigley H. Health system strengthening in Myanmar during political reforms: perspectives from international agencies. *Health Policy Plan* 2014; **29**: 466–74.
- 155 Myanmar Ministry of Health. Health in Myanmar 2012. 2012. http://www.searo.who.int/myanmar/documents/healthinmyanmar2012/en/ (accessed Aug 15, 2014).
- 156 Lynn KS. Healthcare in Myanmar. 2013; published online Nov. http://www.ipsosconsulting.com/pdf/Research-Note-Healthcare-in-Myanmar.pdf.
- 157 Xu J-W, Xu Q-Z, Liu H, Zeng Y-R. Malaria treatment-seeking behaviour and related factors of Wa ethnic minority in Myanmar: a cross sectional study. *Malar J* 2012; **11**: 417.
- 158 PSI. Myanmar. PSI. 2010. http://www.psi.org/myanmar (accessed Aug 15, 2014).

- 159 Schlein K, Drasser K, Montagu D. Clinical social franchising case study series: Sun Quality Health, Population Services International/Myanmar. 2010. http://www.sf4health.org/sites/sf4health.org/files/reports/Case-Study-Myanmar.pdf.
- 160 Bishai D, LeFevre A, Theuss M, et al. The cost of service quality improvements: tracking the flow of funds in social franchise networks in Myanmar. Cost Eff Resour Alloc 2013; **11**: 14.
- 161 Montagu D, Longfield K, Briegleb C, Aung T. Private sector healthcare in Myanmar: evidence from the 'Sun' social franchise. 2013. http://www.psi.org/sites/default/files/publication_files/Private_Sector_Healthcare_Myanmar.pdf.
- 162 3DF. MARC Implementing Partners and their projects. Three Dis. Fund. 2012. http://www.3dfund.org/index.php?option=com_content&view=article&id=139&Itemid=112 (accessed Oct 17, 2014).
- 163 SEARO Country Office for Myanmar. Improving quality of management of malaria by the private general practitioners. Reg. Off. South-East Asia. 2014. http://www.searo.who.int/myanmar/areas/malariaqualitymgnt/en/ (accessed Oct 17, 2014).
- 164 Myanmar Medical Association. MMA malaria project at a glance. 2014. http://pr.org.mm/wp-content/uploads/2014/04/myanmar_medical_association.pdf (accessed Oct 15, 2014).
- 165 Kyaw S. Country reports: Myanmar Medical Association. *Jpn Med Assoc J* 2012; **55**: 459–62.
- 166 Malaria Consortium. Project brief: regional integrated vector management project. 2013; published online Sept. http://www.malariaconsortium.org/media-downloads/217/Regional Integrated Vector Management Project (accessed Oct 15, 2014).
- 167 U.K. Department for International Development. Annual review: replacement of malaria monotherapy drugs in the private sector to support containment of drug resistant malaria in eastern Burma (AMTR). 2012; published online Oct. http://iati.dfid.gov.uk/iati_documents/3776759.docx (accessed Jan 22, 2014).
- 168 White C, Allen H, Littrell, Megan, Spiers A. Market interventions to improve access to quality medicines and diagnostics: generating evidence for malaria medicine policy in the Asia-Pacific region. 2014; published online March. http://aplma.org/upload/resource/Papers/item 4 market interventions to improve access to quality medicines and diagnostics_final.pdf (accessed Jan 22, 2014).
- 169 Nyunt MH, Aye KM, Kyaw MP, et al. Challenges in universal coverage and utilization of insecticide-treated bed nets in migrant plantation workers in Myanmar. *Malar J* 2014; **13**: 211.
- 170 Cox J. Evaluation of community- and health facility-based systems for the surveillance of cases of day-3 positive Plasmodium falciparum in Cambodia. 2011; published online Oct. http://www.malariaconsortium.org/resources/publications/165/evaluation-of-community-and-health-facility-based-systems-for-the-surveillance-of-cases-of-day-3-positive-plasmodium-falciparum-in-cambodia.
- 171 Cox J, Mellor S. Consultancy report: assessment of malaria surveillance in Myanmar. 2013; published online July. http://www.malariaconsortium.org/media-downloads/325/Assessment of Malaria Surveillance in Myanmar.

- 172 Mudenda D, Mapoma CC, Chitah B, Chompolola A, Wake W. Provider purchasing and contracting for health services: the case of Zambia. 2008. http://saipar.org:8080/eprc/handle/123456789/223 (accessed Sept 19, 2014).
- 173 Churches Health Association of Zambia. About us. Churches Health Assoc. Zamb. 2013. http://www.chaz.org.zm/?q=about_us (accessed Oct 16, 2014).
- 174 McKeon K, Musona D. Financing and business development needs of private health care providers in Zambia market research report. 2009. http://www.banyanglobal.com/pdf/Market_Research_Report-Financing_and_Business_Development_Needs_of_Private_Health_Care_Providers_in_Zambia.pdf (accessed Oct 15, 2014).
- 175 Sipilanyambe N, Simon JL, Chanda P, Olumese P, Snow RW, Hamer DH. From chloroquine to artemether-lumefantrine: the process of drug policy change in Zambia. *Malar J* 2008; **7**: 25.
- 176 Berman P, Nwuke K, Rannan-Eliya R, Mwanza A. Zambia: non-governmental health care provision. 1995; published online Jan 12. http://harvardschoolofpublichealth.org/ihsg/publications/pdf/No-19.PDF (accessed Oct 15, 2014).
- 177 Ron Levey I, Wang W. Unravelling the quality of HIV counselling and testing services in the private and public sectors in Zambia. *Health Policy Plan* 2014; **29**: i30–7.
- 178 Zambia Ministry of Health. Zambia national malaria indicator survey 2012. 2012. http://www.nmcc.org.zm/files/FullReportZambiaMIS2012_July2013_withsigs2.pdf (accessed Oct 15, 2014).
- 179 Management Sciences for Health. Drug sellers initiatives projects. 2013. http://www.drugsellerinitiatives.org/about/projects/ (accessed Oct 15, 2014).
- 180 Management Sciences for Health. Final report: development and implementation of the ZAAI accreditation program. 2011; published online May 27. http://www.drugsellerinitiatives.org/wp-content/uploads/ZAAI-Final-Accreditation-Report-May-26-2011.pdf (accessed Nov 5, 2014).
- 181 Friedman J, Fundafunda B, Makumba J, Sjoblom M, Vledder M, Yadav P. Zambia: subsidized ACTs and RDTs in the private sector preliminary results from the Zambia Access to ACTs Pilot Initiative (ZAAI). 2011. http://siteresources.worldbank.org/INTDEVIMPEVAINI/Resources/3998199-1285617002143/7430173-1328726021252/Friedman_Zambia.pdf (accessed Oct 15, 2014).
- 182 Rutta E, Kibassa B, McKinnon B, et al. Increasing access to subsidized artemisinin-based combination therapy through accredited drug dispensing outlets in Tanzania. Health Res Policy Syst 2011; 9: 22.
- 183 Management Sciences for Health. Chapter 32: drug seller initiatives. In: MDS-3: managing access to medicines and health technologies. Arlington, VA: Management Sciences for Health, 2012: 613–27.
- 184 Center for Pharmaceutical Management. Accredited drug dispensing outlets in Tanzania: strategies for enhancing access to medicines program final report. 2008. http://projects.msh.org/news-bureau/upload/SEAM-Tanzania Final ADDO.pdf.

- 185 Rutta E. Medicines in health systems: advancing access, affordability and appropriate use. Chapter 5 annex 1: accredited drug dispensing outlets. 2014. http://www.who.int/alliance-hpsr/resources/FR_Ch5_Annex1.pdf (accessed Dec 8, 2014).
- 186 The Parliament of Zambia. The medicines and allied substances act, 2013. 2013; published online March 22. www.parliament.gov.zm/index.php?option=com_docman&task=doc_download&gid=1089&Itemid=113 (accessed Oct 15, 2014).
- 187 Mouzin E, Sedlmayr R, Miller J, et al. Business investing in malaria control: economic returns and a healthy workforce in Africa. 2011. http://www.path.org/publications/files/MCP_rbm_pi_rpt_6.pdf (accessed Sept 23, 2014).
- 188 Chanda E, Kamuliwo M, Steketee RW, Macdonald MB, Babaniyi O, Mukonka VM. An Overview of the Malaria Control Programme in Zambia. *ISRN Prev Med* 2013; **2013**: 1–8.
- 189 Sanders KC, Rundi C, Jelip J, Rashman Y, Smith Gueye C, Gosling RD. Eliminating malaria in Malaysia: the role of partnerships between the public and commercial sectors in Sabah. *Malar J* 2014; **13**: 24.
- 190 Kamuliwo M, Chanda E, Haque U, et al. The changing burden of malaria and association with vector control interventions in Zambia using district-level surveillance data, 2006-2011. *Malar J* 2013; **12**: 437.
- 191 Pasanen-Zentz H. Algeria health sector overview. 2011; published online Oct 27. http://www.slideshare.net/FinproRy/algeria-health-sector-overview-heli-pasanenzentz-finpro (accessed Nov 5, 2014).
- 192 Belló M, Becerril-Montekio VM. Sistema de salud de Argentina. Salud Pública México 2011; 53: 96–108.
- 193 World Health Organization. Baseline country survey on medical devices 2010. 2011. http://whqlibdoc.who.int/hq/2011/WHO_HSS_EHT_DIM_11.01_eng.pdf (accessed Nov 11, 2014).
- 194 State Statistical Committee of the Republic of Azerbaijan, Macro International Inc. Azerbaijan demographic and health survey, 2006. 2008; published online May. http://dhsprogram.com/pubs/pdf/FR195/FR195.pdf.
- 195 Pan American Health Organization, Ministry of Health. Health systems profile Belize. 2009; published online July. http://www.paho.org/blz/index.php?option=com_docman&task=doc_view&gid=64&Itemid=237 (accessed Nov 5, 2014).
- 196 Yangzom T, Gueye CS, Namgay R, et al. Malaria control in Bhutan: case study of a country embarking on elimination. *Malar J* 2012; **11**: 9.
- 197 Banyan Global, Jhpiego, Marie Stopes International, Monitor Group, O'Hanlon Health Consulting. Botswana private health sector assessment. 2013; published online May 18. http://www.shopsproject.org/sites/default/files/resources/Botswana Private Health Sector Assessment.pdf (accessed Nov 5, 2014).
- 198 World Health Organization Regional Office for Africa. Botswana: the health system. Afr. Health Obs. 2014. http://www.aho.afro.who.int/profiles_information/index.php/Botswana:The_Health_System#cite_note-five-1 (accessed Nov 5, 2014).

- 199 Global Health Group Project Team, National Malaria Control Program in Cape Verde. Eliminating malaria in Cape Verde. 2013; published online Aug. http://globalhealthsciences.ucsf.edu/sites/default/files/content/ghg/country-briefings/africa/Cape-Verde2013.pdf.
- 200 PwC. Investing in China's private healthcare systesm. 2013; published online April. http://www.pwc.com/en_US/us/10minutes/assets/pm-13-0210_10minutes-china-reformed-healthcare-sector-v17.pdf (accessed Nov 5, 2014).
- 201 Zhen L, Baozhen W, Yun Z. The current situation and analysis of medical and health service regulation in China: background discussion paper to inform the Regulatory Reform Review of China. 2007; published online Sept. http://www.oecd.org/gov/regulatory-policy/39218123.pdf.
- 202 National Bureau of Statistics of China. China statistical yearbook 2013. 2013. http://www.stats.gov.cn/tjsj/ndsj/2013/indexeh.htm (accessed Nov 5, 2014).
- 203 Asia Pacific Malaria Elimination Network, Malaria Elimination Initiative. Strategy & intervention matrix: China. 2013; published online July. http://apmen.org/storage/country-partner/updated-cp-matricies-2013/APMEN_Matrix_China_2013Update.pdf (accessed Nov 5, 2014).
- 204 Perfil de situación de salud de Costa Rica. 2009; published online Sept. http://www.paho.org/cor/index.php?gid=87&option=com_docman&task=doc_view (accessed Nov 5, 2014).
- 205 Ministerio de Salud Costa Rica. Dirección vigilancia de la salud. 2014; published online March 11. http://www.paho.org/hq/index.php?option=com_docman&task=doc_view&gid=24863&Itemid=.
- 206 Barrett J. The North Korean healthcare system: on the fine line between resilience and vulnerability. *Resil Interdiscip Perspect Sci Humanit* 2011; **2**: 52–65.
- 207 Ministry of Health and Social Assistance, Executive Commission for Health Sector Reform, Health Statistics Department, Regional Office of the Pan American Health Organization/World Health Organization. Health systems profile Dominican Republic: monitoring and analyzing health systems change, 3rd edn. Santo Domingo, Dominican Republic: PAHO/WHO, 2007.
- 208 Centro de Estudios Sociales y Demográficos, Macro International Inc. República Dominicana encuesta demográfica y de salud 2007. 2008; published online May.
- 209 Acosta M, del Rocío Sáenz M, Gutiérrez B, Bermúdez JL. Sistema de salud de El Salvador. *Salud Pública México* 2011; **53**: 188–96.
- 210 Ibraimova A, Akkazieva B, Ibraimov A, Manzhieva E, Rechel B. Kyrgyzstan: health system review. *Health Syst Transit* 2011; **13**. https://www.ecoi.net/file_upload/1788_1312136966_e95045.pdf (accessed Nov 4, 2014).
- 211 Jaafar S, Noh KM, Muttalib KA, Othman NH, Healy J. Malaysia health system review. *Health Syst Transit* 2013; **3**: 1–103.
- 212 Feeley F, de Beer I, Sulzbach S, others. Namibia private sector assessment. 2010. http://www.shopsproject.org/sites/default/files/resources/Final Namibia PSA 4-19-11.pdf (accessed Nov 5, 2014).

- 213 National Vector-borne Diseases Control Programme. Namibia malaria strategic plan 2010-2016. 2010; published online Nov.
- 214 Instituto Nacional de Información de Desarrollo. Encuesta Nicaragüense de demografía y salud 2011/12. 2012. http://ghdx.healthdata.org/record/nicaragua-national-demographic-and-health-survey-2011-2012 (accessed Nov 5, 2014).
- 215 Pan American Health Organization. Health systems profile Paraguay. 2008; published online Nov. http://www.paho.org/hq/dmdocuments/2010/Health_System_Profile-Paraguay_2008.pdf (accessed Nov 5, 2014).
- 216 Romualdez AG, dela Rosa JFE, Flavier JDA, et al. The Philippines: health system review. Health Syst Transit 2011; 1: 1–129.
- 217 National Statistics Office, ICF Macro. Philippines national demographic and health survey 2008. 2009. http://dhsprogram.com/pubs/pdf/FR224/FR224.pdf (accessed Nov 5, 2014).
- 218 Asia Pacific Malaria Elimination Network, Malaria Elimination Initiative. Strategy & intervention matrix: Philippines. 2011; published online Jan. http://apmen.org/storage/country-partner/APMEN Matrix Philippines 2011.pdf (accessed Nov 5, 2014).
- 219 Chun CB, Kim SY, Lee JY, Lee SY. Republic of Korea health system review. *Health Syst Transit* 2009; **11**: 1–183.
- 220 Asia Pacific Malaria Elimination Network, Malaria Elimination Initiative. Strategy & intervention matrix: Republic of Korea. 2011; published online June. http://apmen.org/storage/country-partner/APMEN Matrix Republic of Korea 2011.pdf (accessed Nov 5, 2014).
- 221 Costa C, Santana P, Almendra R, Freitas P, Zaky A. And when there is no information? The case of São Tomé and Principe. In: ICSMM 09. Barcelona, Spain, 2009. http://rcc.gov.pt/SiteCollectionDocuments/article_20091207_en.pdf (accessed Nov 5, 2014).
- 222 Instituto Nacional de Estatística, MEASURE DHS. São Tomé e Príncipe inquérito demográfico e sanitário 2008-2009. 2014. http://dhsprogram.com/pubs/pdf/FR233/FR233.pdf (accessed Nov 17, 2014).
- 223 Saudi Arabia Ministry of Health. Health statistics annual book 2012. 2013. http://www.moh.gov.sa/en/Ministry/Statistics/book/Documents/1433.pdf (accessed Nov 5, 2014).
- 224 World Health Organization, Ministry of Health Solomon Islands. Health service delivery profile Solomon Islands 2012. 2012. http://www.wpro.who.int/health_services/service_delivery_profile_solomon_islands.pdf (accessed Nov 5, 2014).
- 225 Asia Pacific Malaria Elimination Network, Malaria Elimination Initiative. Strategy & intervention matrix: Solomon Islands. 2011; published online June. http://apmen.org/storage/country-partner/APMEN Matrix Solomon Islands 2011.pdf (accessed Nov 5, 2014).
- 226 Breier M, Wildschut A. Doctors in a divided society: the profession and education of medical practitioners in South Africa. Cape Town, South Africa: HSRC Press, 2006.

- 227 Day C, Gray A. Health and related indicators. In: Padarath A, English R, eds. South Africa health review 2013/14. Durban, South Africa: Health Systems Trust, 2014: 201–346.
- 228 Maharaj R, Raman J, Achour N, et al. Epidemiology of malaria in South Africa: from control to elimination. *S Afr Med J* 2013; **103**: 779–83.
- 229 Khosa E, Kuonza LR, Kruger P, Maimela E. Towards the elimination of malaria in South Africa: a review of surveillance data in Mutale Municipality, Limpopo Province, 2005 to 2010. *Malar J* 2013; **12**: 7.
- 230 Govindaraj R, Navaratne K, Cavagnero E, Seshadri SR. Health care in Sri Lanka: What can the private health sector offer? 2014; published online June. http://documents.worldbank.org/curated/en/2014/06/20053127/health-care-sri-lanka-can-private-health-sector-offer.
- 231 Wickremasinghe R, Newby G. Maintaining zero: an update to the Sri Lanka malaria elimination case study. 2014; published online Oct.
- 232 Global Health Group, Anti Malaria Campaign Sri Lanka. Eliminating malaria in Sri Lanka. 2013; published online Aug. http://apmen.org/storage/country-briefings/Sri%20Lanka.pdf.
- 233 Khodjamurodov G, Rechel B. Tajikistan: health system review. *Health Syst Transit* 2010; **12**. http://www.hpi.sk/cdata/Documents/HIT/Tajikistan 2010.pdf (accessed Nov 5, 2014).
- 234 Statistical Agency under the President of the Republic of Tajikistan, Ministry of Health, MEASURE DHS. Tajikistan demographic and health survey 2012. 2013; published online Nov. http://dhsprogram.com/pubs/pdf/FR279/FR279.pdf (accessed Nov 17, 2014).
- 235 Wibulpolprasert S, Sirilak S, Ekachampaka P, Wattanamano N, editors. Thailand health profile report 2008-2010. Thailand: Bureau of Policy and Strategy, Ministry of Public Health, 2011.
- 236 Bureau of Vector-Borne Disease. National strategic plan for malaria control and elimination in Thailand 2011-2016. 2011. http://apmen.org/storage/thailand_national_strategic_plan_2011-2016.pdf.
- 237 Teerawattananon Y, Tangcharoensathien V, Tantivess S, Mills A. Health sector regulation in Thailand: recent progress and the future agenda. *Health Policy* 2003; **63**: 323–38.
- 238 Asia Pacific Malaria Elimination Network, Malaria Elimination Initiative. Strategy & intervention matrix: Thailand. 2011; published online Sept. http://apmen.org/storage/country-partner/APMEN Matrix Thailand 2011.pdf (accessed Nov 17, 2014).
- 239 Tatar M, Mollahaliloğlu S, Şahin B, Aydin S, Maresso A, Hernández-Quevedo W. Turkey: health system review. *Health Syst Transit* 2011; **13**: 1–186.
- 240 UCSF Global Health Group, Republic of Turkey Ministry of Health, World Health Organization. Eliminating malaria case-study 5: the long road to malaria elimination in Turkey. 2013. http://apps.who.int/iris/bitstream/10665/94961/1/9789241506403_eng.pdf (accessed Nov 17, 2014).
- 241 Embassy of Uzbekistan to the United States. Health. Uzb. 2004. http://www.uzbekistan.org/uzbekistan/health/ (accessed Nov 10, 2014).

- 242 Ahmedov M, Azimov R, Alimova V, Rechel B. Uzbekistan: health system review. *Health Syst Transit* 2007; **9**: 1–206.
- 243 World Health Organization Western Pacific Regional Office, Ministry of Health Vanuatu. Health service delivery profile Vanuatu 2012. 2012. http://www.wpro.who.int/health_services/service_delivery_profile_vanuatu.pdf (accessed Nov 5, 2014).
- 244 On ML, Bennett V, Whittaker M. Health information systems in the Pacific: a case study of Vanuatu. Herston Qld, Australia: School of Population Health University of Queensland, 2009.

	Relative Size of the Private and Public Sectors†		Private Sector Utilization				Private Sector Regulation		
Country	Number or proportion of formal private providers or health facilities	Number or proportion of formal public providers or health facilities	Among children under 5 years who sought treatment for fever, the proportion of individuals who received care from a private provider or health facility	Among children under 5 years who sought treatment for fever, the proportion of individuals in the lowest wealth quintile who received care from a private provider or health facility	Among children under 5 years who sought treatment for fever, the proportion of individuals in the highest wealth quintile who received care from a private provider or health facility	Proportion or number of malaria cases diagnosed by private providers or in private facilities‡	Government agency regulating private providers	Regulations for malaria surveillance in private sector (Yes or No)	Government requirements for malaria reporting
	health center, 6 medical clinics, 4 pharmacists, 1 physiotherapy clinic, 1 dental clinic, 2 laboratory, and 4 counseling centers (2010) ²⁴³	dispensaries, 37 health centers, 8 municipal clinics, 2 referral hospitals, 4 provincial hospitals in (2010) ²⁴³					Health		

^{*95%} CI – 95% confidence interval; No data – no data found from published surveys (i.e., Demographic and Health Surveys, Malaria Indicator Surveys or ACTwatch surveys); No observations – no reported respondents (n=0) from specific survey referenced; N/A – not applicable.

[†]The types of private and public providers reported vary by country and by source of data. Most include formal providers only. For private providers, both for-profit and nonprofit providers are included.

[‡]Private facilities in this column include retail outlets that provide malaria diagnostic services.